

NOS VERSION 1 MODIFY REFERENCE MANUAL

CDC® COMPUTER SYSTEMS:
CYBER 170
MODELS 171, 172, 173, 174, 175
CYBER 70
MODELS 71, 72, 73, 74
6000 SERIES

ALPHABETIZED DIRECTIVES INDEX

Name	Parameters	Page Number
*BKSP	file	5-2
*BKSP	file, n	5-2
*CALL	deckname	6-1
*CALLALL	string	6-2
*COMMENT	comment	6-2
*COPY	file, deckname	3 -3
*COPYPL	file, deckname	3 - 2
*CREATE	file	3 - 2
*CWEOR		6-3
*DECK	deckname	4-2
*DEFINE	name	7-1
*DELETE	c	4-2
*D	C	4-2
*DELETE	· c ₁ , c ₂	4-2 4-2
*D *EDIT	c ₁ , c ₂ p ₁ , p ₂ ,, p _n	4-2
*ELSE	P ₁ , P ₂ ,, P _n	$\frac{4}{6}$ $-\frac{4}{2}$
*ENDIF		6-2
*IDENT	modname	4-1
*IF	atr, name, value	6-2
*IFCALL	name, deckname	6-1
*IGNORE	dname	4-3
*INSERT	c	4-3
*I	c	4-3
*INWIDTH	n	7-1
*MODNAME	modname	4-2
*MOVE	$dname_r$, $dname_1$, $dname_2$, $dname_3$,, $dname_n$	7-2
*NIFCALL	name, deckname ² 3 "	6-1
*NOSEQ		3 - 3,6-3
*OPLFILE	file ₁ , file ₂ ,, file _n	3-2
*PREFIX	x 1 2 II	7-1
*PREFIXC	x	7-1
*PURDECK	dname ₁ , dname ₂ ,, dname _n	4-3
*PURDECK	dhame, dhame	4-3
*READ	file declaration	5-1
*READ	file, deckname	5-1
READ	file,	5-1 5-1
*READPL *READPL	dname	5-1 5-1
*RESTORE	dname, c ₁ , c ₂	4 - 2
*RESTORE	c c ₁ , c ₂	4-2
*RETURN	file file file	5-2
*REWIND	file ₁ .file ₂ ,, file _n file ₁ , file ₂ ,, file _n	5-2
*SEQ	1, 1132,, 113 n	6-3
*SKIP	file	5-2
*SKIP	file, name	5-2
*SKIPR	file, rname	5-2
*UNYANK	modname	4-3
*UNYANK	modname, *	4-3
*UPDATE		7 - 2
*WEOF		6-3
*WEOR		6-3
*WIDTH	n	3-3,6-2
*YANK	modname	4-3
YANK	modname,	4-3
*/	comment	7-1

	REVISION RECORD				
REVISION	DESCRIPTION				
A	Manual released.				
(3-8-76)					
В	Revised to update the manual to NOS 1.2 at PSR level 439, and to make typographical and				
(12-3-76)	technical corrections. New directives IF, ELSE, ENDIF, and NIFCALL are added. The				
	previous DEFINE directive has a new parameter added that allows a value to be associated				
	with a defined name. This edition obsoletes the previous edition.				
С	Revised to update the manual to NOS 1.2 at PSR level 452, to reformat error messages, and to				
(7-15-77)	make typographical and technical corrections. Support of CDC CYBER 170 Series, Model 171 is				
******	also included.				
· · · · · · · · · · · · · · · · · · ·					
					
ublication No. 60450100					

REVISION LETTERS I, O, Q AND X ARE NOT USED

© 1976, 1977 by Control Data Corporation Printed in the United States of America Address comments concerning this manual to:

Control Data Corporation Publications and Graphics Division 4201 North Lexington Avenue St. Paul, Minnesota 55112

or use Comment Sheet in the back of this manual.

LIST OF EFFECTIVE PAGES

New features, as well as changes, deletions, and additions to information in this manual, are indicated by bars in the margins or by a dot near the page number if the entire page is affected. A bar by the page number indicates pagination rather than content has changed.

PAGE	REV	PAGE	REV	PAGE	REV	PAGE	REV	PAGE	REV
Front Cover Inside Front Cover Title Page ii iii/iv v/vi vii viii 1-1 1-2 1-3 1-4 2-1 3-1 3-2 3-3 3-4 3-5 3-6 4-1 4-2 4-3 4-4 4-5 4-6 5-1 5-2 5-3 5-4 6-1 6-2 6-3 6-4 6-5 6-6 7-1 7-2 7-3 8-1 8-2 8-3 9-1 9-2 9-3 9-4 10-1 10-2 10-3 10-4 10-5 10-6 10-7 10-8 10-9 10-10 10-11 A-1 B-1	CCCBCBBCBCBCCCABABAABBAACBBBBBBBACBABAABA	B-2 B-3 B-4 B-5 C-1 C-2 C-3 C-4 Index-1 Index-2 Index-3 Comment Sheet Inside Back Cover Back Cover	C C C C A C A A B C B C						

PREFACE

INTRODUCTION

This manual describes the program library maintenance utility Modify. Modify is part of the Network Operating System (NOS) for CONTROL DATA® CYBER 170 Series, Models 171, 172, 173, 174, and 175 Computer Systems; CDC®CYBER 70 Series, Models 71, 72, 73, and 74 Computer Systems; and CDC®CYBER 6000 Series Computer Systems. Modify is used to maintain and update source files that are on libraries in a compressed and symbolic format.

The introduction describes features of Modify and presents an overview of its operation. The remaining sections describe the directives that the user supplies to control library creation and editing. Because the advantages of Modify are best utilized by a programmer with a large volume of source program text or symbolic data, the manual is written for the experienced NOS applications or systems programmer. Wherever possible, Modify usage is illustrated through examples.

Appendix C describes the NOS utility OPLEDIT, which provides the capability to delete and reconstruct previous modification sets.

RELATED PUBLICATIONS

For further information concerning Modify and NOS, consult the following manuals.

Control Data Publication	Publication Number
NOS Modify Instant	60450200
NOS Reference Manual, Volume 1	60435400
NOS Applications Programmer's Instant	60436000
NOS Time-Sharing User's Reference Manual	60435500
NOS Terminal User's Instant	60435800

DISCLAIMER

This product is intended for use only as described in this document. Control Data cannot be responsible for the proper functioning of undescribed features or parameters.

CONTENTS

1. INTRODUCTION	1-1	6. COMPILE FILE DIRECTIVES	6-1
		• • • • • • • • • • • • • • • • • • • •	
Modify Organization	1-1	CALL - Call Common Deck	6-1
Files Used to Initialize Program	1 1	IFCALL – Conditionally Call Common	C 1
Library	1-1	Decks	6-1
Directives Output Files	1-1 1-2	NIFCALL – Conditionally Call Common Decks	6-1
Modify Execution	1-3	CALLALL - Call Related Common Decks	6-2
Initialize Program Library	1-3	IF - Test for Conditional Range	6-2
Read Modification Directives	1-3	ELSE - Reverse Effect of IF	6-2
Incorporate Changes/Write Output	1 0	ENDIF - Terminate Conditional Range	6-2
Files	1-3	COMMENT - Create COMMENT Line	6-2
Features	1-3	WIDTH - Set Line Width on Compile File	6-2
Modify Examples	1-3	NOSEQ - No Sequence Information	6-3
ASCII Mode Considerations	1-4	SEQ - Include Sequence Information	6-3
		WEOR - Write End of Record	6-3
		CWEOR - Conditionally Write End of	
2. DÎRECTIVE FORMAT	2-1	Record	6-3
		WEOF — Write End of File	6-3
Line Identification	2-1	Compile File Directive Examples	6-3
3. INITIALIZATION DIRECTIVES	3-1	7. SPECIAL DIRECTIVES	7-1
D 1 11 10 11 11 11 11 11 11 11 11 11 11 1	0.4	1 7:10	
Preparing the Source File	3-1	/ - List Comment	7-1
CREATE - Create Program Library	3-2 3-2	PREFIX - Change Modify Directives	7-1
OPLFILE - Declare Additional OPL Files	3-2	Prefix DREELYC Change Compile File	7-1
COPYPL - Copy Program Library to Scratch	3-2	PREFIXC - Change Compile File Directives Prefix	7-1
COPY - Copy Program Library to OPL	3-2	INWIDTH - Set Width of Input Text	7-1
WIDTH - Set Line Width on Compile File	3-3	DEFINE - Define Name for Use by IFCALL,	
NOSEQ - No Sequence Information	3-3	NIFCALL, IF	7-1
Initialization Directive Examples	3-3	MOVE - Move Decks	7-2
	• •	UPDATE - Update Library	7-2
		Special Directive Examples	7-2
4. MODIFICATION DIRECTIVES	4-1	·	
IDENT - Identify New Modification Set	4-1	8. MODIFY CONTROL STATEMENT	8-1
DECK - Identify Deck to be Modified	4-2		
MODNAME - Identify Modification Set to			
be Modified	4-2	9. MODIFY FILE FORMATS	9-1
DELETE - Delete Lines	4-2		
RESTORE - Reactivate Lines	4-2	Source Decks and Files	9-1
INSERT - Insert Lines	4-2	Source Decks Prepared by User as	
YANK - Remove Effects of Modification Set	4-3	Input to Modify	9-1
UNYANK - Rescind One or More YANK		Source Files Generated by Modify	9-1
Directives	4-3	Program Library Files	9-1
PURDECK - Purge Deck	4-3	Deck Records	9-1
IGNORE - Ignore Deck Modifications	4-3	Directory Record	9-3
EDIT - Edit Decks	4-3	Directives File	9-4
Selective Edit Mode	4-4	Compile File	9-4
Full Edit Mode	4-4	Scratch Files	9-4
Update Edit Mode	4-4		
Modification Directive Examples	4-4	10. BATCH JOB EXAMPLES	10-1
E DIT D MANIDITI AMIANI DID DOMINICO	E 1	Charte Draman Library	10 1
5. FILE MANIPULATION DIRECTIVES	5-1	Create Program Library	10-1 10-2
READ - Read Alternate Directives File	5-1	Modify Program Library Move Text	10-2
READPL - Read Program Library	5-1 5-1	Read Directives from an Alternate File	10-3
BKSP - Backspace File	5-1 5-2	YANK and UNYANK Modification Sets	10-4
SKIP - Skip Forward on File	5-2 5-2	Purge Decks	10-4
SKIPR - Skip Forward Past Record	5-2 5-2	Change the Directives Prefix Character	10-5
REWIND - Rewind Files	5-2	Use of the Z Parameter	10-7
RETURN - Return Files to System	5-2	Sample FORTRAN Program	10-8
File Manipulation Directive Examples	5-2		

60450100 B vii

APPENDIXES

A B	STANDARD CHARACTER SET OUTPUT LISTING AND MESSAGES	A-1 B-1	С	OPLEDIT UTILITY	C-1
		INI	DEX		

FIGURES

1-1	Simplified Modify Organization	1-2	3-4	Batch Job Creating Program Libraries	3-6
1-2	Modify Execution from Batch	1-4	4-1	Modification Directive Examples	4-4
1-3	Modify Execution from Time-Sharing		5-1	File Manipulation Directive Examples	5-3
	Terminal	1-4	6-1	Compile File Directive Examples	6-4
3-1	Modify Source Deck	3-1	7-1	Special Directive Examples	7-2
3-2	Deck with Several Programs	3-2	9-1	Library File Format	9-1
3-3	Initialization Directive Examples	3-4			

Modify is used by the programmer to maintain text (large programs or data files) in a compressed form allowing him to easily change individual lines within the text. Modify transforms text into a specially formatted file whose structure enables Modify to make requested changes (or rescind previously made changes) efficiently. Such a file, a program library file, is in program library or Modify format. Once this file has been established, the user need only specify to Modify the changes he is making to the text. Modify then performs the requested changes and produces several files of different types which reflect the changes. One of these files is the compile file, a text file acceptable to language processors (for example, FORTRAN, BASIC, or COMPASS). This file can also be directed to an output device for listing or punching.

MODIFY ORGANIZATION

Modify can be organized into three main functional elements:

- Files used to initialize the program library –
 these contain the program text from which
 Modify establishes the program library, the
 body of text upon which modification direc tives act to effect user-requested changes
 to the text.
- Directives these are user-specified instructions to Modify which establish the program library, produce changes in the text, perform various utility functions upon files used by Modify, and/or alter certain operational characteristics of Modify.
- Output files these are produced by Modify after it performs the instructions specified by directives. Three of these files are updated versions (in different formats) of the original text; the fourth is a report of actions taken during Modify's execution.

Refer to figure 1-1 during the following discussion of the elements of Modify organization.

FILES USED TO INITIALIZE PROGRAM LIBRARY

These files contain program text in one of two forms: source format or program library format. Files used to initialize the program library may contain several program and/or subroutine decks, kept as separate logical records on the file. The user can designate a deck containing frequently used lines (such as a group of FORTRAN COMMON statements) as a common deck. The user can then direct Modify

to insert the text of a common deck within the program text wherever a CALL directive appears within the program text (refer to section 6 for further information on the CALL directive).

Source-format files are coded text files, typically prepared either as a card deck or through the text-file creation facilities of the NOS time-sharing subsystem (refer to the NOS Time-Sharing User's Reference Manual). All program library files begin as source-format files, which Modify processes to create program library files.

A file in program library format is defined as follows.

- It is compressed (Modify has replaced three or more consecutive blanks within a line with special codes).
- Each line of text has been assigned, by Modify, a sequence number and name, thereby allowing the user to refer to individual lines when he wishes to change the text on subsequent Modify runs.
- It contains a directory, built by Modify, which serves as an index of the decks on the program library file.

DIRECTIVES

The user can control Modify execution by specifying directives to Modify. These directives (compile file directives excepted) form a logical record on a file which the user specifies on the Modify control statement. If Modify is being executed from a time-sharing terminal, Modify prompts the user for directives, unless he has specified otherwise on the Modify control statement.

The user may direct Modify to begin reading directives from an alternate file and position this file (or other files local to his job) with file manipulation directives. Certain files (refer to section 5) cannot be operated on by these directives.

Initialization directives declare which files Modify is to use to initialize the program library. They indicate whether the file is in source format (thereby causing Modify to make a copy of it in program library format) or is in program library format.

Directives which cause text to be changed fall into two groups: modification directives and compile file directives.

Modification directives specify line-by-line alterations (insertion; deletion or deactivation; and reactivation) for Modify to make. They also specify which decks Modify should copy to its output files with the specified modifications included.

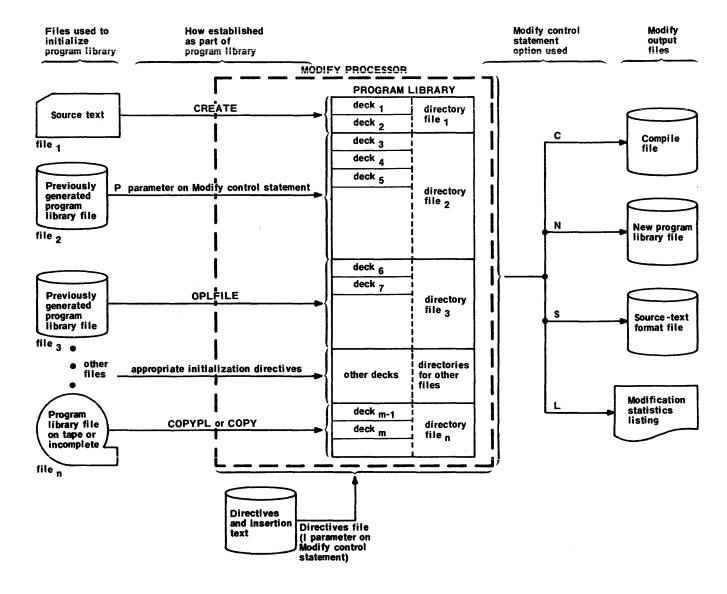


Figure 1-1. Simplified Modify Organization

Compile file directives are part of the text on the program library; thus, compile file directives were either on a file used to initialize the program library, or were inserted by modification directives. An example of a compile file directive is the CALL directive.

Modify includes many other directives providing extended features. These primarily affect the operating characteristics of Modify which are described in section 7.

OUTPUT FILES

Modify produces several files as output, all of which are optional. The user specifies these files through options on the Modify control statement.

The compile file is a text file with user-specified modifications incorporated into it. It may be used as input to a language processor, directed to an output device such as a printer or card punch, or used as data for an applications program.

The new program library file contains the same updated text as the compile file, only in program library format. Thus, Modify can process this file directly on subsequent Modify runs.

Modify produces a list of text incorporated into the program library, details the status of the program library and the other files output by Modify, and notes errors and other significant events occurring during Modify execution.

The source-text output file contains updated text similar to that of the compile file. However,

compile file directives on the program library have not been removed or acted upon by Modify.

MODIFY EXECUTION

Modify begins execution as a result of the operating system interpreting a Modify control statement. Modify execution then progresses in three phases:

- Initialize program library
- Read modification directives
- Incorporate changes/write output files

INITIALIZE PROGRAM LIBRARY

During this phase, Modify reads initialization directives (which must precede modification directives) from the directives file to prepare the program library. The first file to be included in the program library is the file declared on the Modify control statement (P parameter); refer to section 8. Other files declared by initialization directives are logically merged with this file to form the program library. If the initialization directive specifies that a file is in source-text format, Modify converts it to a file in program library format before merging it with the program library.

The initialization phase ends when Modify encounters the first modification directive. File manipulation directives do not terminate the initialization phase.

READ MODIFICATION DIRECTIVES

During the second phase, Modify reads the remaining directives on the directives file and stores any new text for insertion during the final phase. The timesharing user is prompted for directives by Modify at his terminal. In batch usage, the file containing the directives is specified on the Modify control statement. This defaults to the job input file. An alternate directives file may be specified by the appropriate file manipulation directive (refer to section 5).

INCORPORATE CHANGES/WRITE OUTPUT FILES

During the final phase, Modify performs the requested changes on a deck-by-deck basis, incorporating them into the output files requested by the Modify control statement. Each inserted line is assigned a modification name, specified by a modification directive (refer to section 4), and a sequence number generated by Modify. These are used in later Modify runs to make further changes to the text. All lines having the same modification name comprise a modification set.

This phase can be initiated either by Modify interpreting an EDIT directive (refer to section 4) on the directive file, or by the presence of a Modify control statement option specifying that this phase should be initiated by Modify after it exhausts the directive file (refer to section 8).

FEATURES

Features of Modify include:

- Formatting of text files to facilitate lineby-line modification.
- Insertion, deletion, and restoration of previously deleted lines according to line sequence numbers.
- Facilities for rescinding one or more groups of changes (modification sets) previously applied to text, thereby preserving original appearance of text.
- Replacement of often-used groups of lines by one-line calls for their insertion.
- Facilities for limiting range of modifications to specified decks.
- Generation of a file in text format suitable for input to processors such as compilers and assemblers.
- Execution from either batch-origin or timesharing jobs.
- Processing of directives from an alternate file.
- Comprehensive statistical output noting any changes effected during the run and presenting the status of the program library.
- Support of both 63- and 64-character sets.

MODIFY EXAMPLES

Examples in this manual are for illustrative purposes only. These examples are neither the most efficient nor necessarily recommended methods of using the Modify directives.

Figure 1-2 details a job submitted to local or remote batch and figure 1-3 illustrates the same job entered from a time-sharing terminal. The user need not be concerned with the meaning of directives or of parameters on the Modify control statement at this point. Instead, he should compare the structure of the two jobs.

Subsequent examples in this manual (with the exception of section 3 and section 10, Batch Job Examples) depict only jobs entered from a time-sharing terminal.

The examples pertaining to a group of directives immediately follow the discussion of those directives. Some of the files created and modified in an example have been retained and used in the succeeding example.

```
JOBMOD.

USER (USERNUM, PASSWRD, FAMILY)

CHARGE (CHARNUM, PROJNUM)

GET (MAINP)

COPYSBF (MAINP)

MODIFY (P=0,F,N)

SAVE (NPL=MAINPL)

--EOR--

*REWIND MAINP)

*CREATE MAINP)

--EOI--

[End-of-information is 6/7/8/9 multiple punch in column 1.
```

Figure 1-2. Modify Execution from Batch

```
batch -
                                                      -After logging in, user requests batch subsystem.
$RFL, Ø.
/old,mainp
/lnh,r
DECK1
***
       MAIN PROGRAM
      PROGRAM MAIN (OUTPUT)
PRINT*, "BEGIN MAIN PROGRAM."
       CALL SUB1
       PRINT*, "END MAIN PROGRAM."
       STOP
       END
                                                     User specifies (1=0) indicating that he does not wish
--EOR--
                                                     to receive Modify output.
DECK3
***
      EMPTY DECK
--EOR--
                                                    Input directives are requested and entered
/modify,p=0,f,n,l=0
                                                     immediately following Modify statement. Null
? *rewind mainp)
                                                     input line (carriage return only) terminates
? *create mainp
                                                    (input.
                                                    Program notifies user that it has completed
 MODIFICATION COMPLETE. -
                                                    modification.
/save,npl=mainpl
```

Figure 1-3. Modify Execution from Time-Sharing Terminal

ASCII MODE CONSIDERATIONS

Several problems may arise when using Modify from a time-sharing job while the terminal is in full ASCII character set mode. Refer to appendix A of the NOS Reference Manual, volume 1, for a description of ASCII character sets.

Directives entered interactively from the terminal, or those in an alternate directive input file, must not contain ASCII characters with escape codes; that is, directives must be entered in all uppercase characters. Modify does not recognize lowercase directives that contain escape codes.

When creating a program library, several precautions should be taken. While a source file can contain full ASCII characters, all deck names and compile file directives must be in full uppercase (no escape codes). Care should also be taken when entering source lines in full ASCII mode. Since each character may actually occupy 12 bits (escape code and character), what appears to be a line width of 75 characters, for example, may actually be 150 characters. Modify does not allow line widths greater than 100 6-bit characters.

Directives allow the user to create libraries and extensively control and direct the correction and modification process. File initialization directives identify old program libraries and source decks to be placed on the new program library. Modification directives identify the text to be inserted, set parameters of the modification process, and inform Modify of insertions, deletions, and other corrections. File manipulation directives allow user control of the input files. Compile file directives can be in source decks originally or can be inserted during a Modify run. These directives are manipulated much like source lines during the creation, updating, and correction phases but are recognized when the compile file is written.

A directive has the following format.

*dirname p_1, p_2, \dots, p_n

The prefix character is in column 1. It is initially defined by Modify as an asterisk, but may be changed with PREFIX and PREFIXC directives. In this manual, the asterisk is used as the prefix

character.

dirname The directive name starts in

> column 2. It is terminated by one or more blanks or a separator (for example, a comma).

 p_i Optional directive parameters. Numeric parameters are deci-

mal.

The directive name and parameters are separated by any character that has a display code value of 558 or greater; that is (assuming 64-character set), a character other than:

$$: A-Z 0-9 + - * / ()$$
 =

Some directives require specific separators. No embedded blanks are permitted within a parameter. However, any number of blanks can be between the directive name and the first parameter or between two parameters, provided the entire directive does not exceed 72 columns.

LINE IDENTIFICATION

The modification directives DELETE, INSERT, and RESTORE, and the file manipulation READPL directive require line identifiers. These identifiers can be in either the complete or abbreviated form.

The complete format of a line identifier is:

modname. number

modname.

1- to 7-character name of a modification set or deck. A period terminates the modifi-

cation name.

number

Decimal ordinal (1 to 262143) of the line within the correction set or deck. Any character other than 0 through 9 terminates the sequence

number.

The abbreviated form of a line identifier is:

number

When only the number is used for line identification (modification name is omitted), Modify uses the name from the MODNAME directive or the most recent DECK directive.

INITIALIZATION DIRECTIVES

Modify initialization directives are placed on the directive file and precede all directives other than file manipulation directives. They are:

CREATE	Converts source decks to program library format for modification.
OPLFILE	Declares additional program library files as input.
СОРУ	Copies one or more records from named file to old program library.
COPYPL	Copies one or more records

WIDTH Defines the number of columns

preceding the sequencing information on the compile and source files; can occur anywhere in directives file.

from named file to an internal

scratch file which is logically merged with program library.

NOSEQ Specifies no sequence information on compile file.

CREATE, OPLFILE, COPY, and COPYPL are illegal after the first use of modification directives. WIDTH and NOSEQ can be processed as compile file directives.

When a second deck of the same name is introduced during initialization, the second deck takes precedence. In directory list output, the name of a replaced deck is enclosed in parentheses.

PREPARING THE SOURCE FILE

Before Modify can create a program library, the user must prepare the source file by assigning a deck name to each record of the source file and by identifying those decks that are to be common decks. The deck name must be the first line of the source deck. A 1- to 7-character deck name begins in column 1. Legal characters are:

A through Z 0 through 9 + - * / () =

The second line of the source deck can identify the deck as common. To do so, it must contain the word COMMON in columns 1 through 6. An end-ofrecord terminates the deck. A set of decks is terminated by an end-of-file (6/7/9 multiple punch in column 1 for batch origin jobs) or end-of-information.

Figure 3-1 illustrates a typical Modify source deck.

Usually a deckname (optionally followed by a COMMON) precedes each program or subprogram. However, more than one subprogram may be included in a deck as is indicated in figure 3-2. A user might group two programs if modification of one requires reassembly or recompilation of both programs.

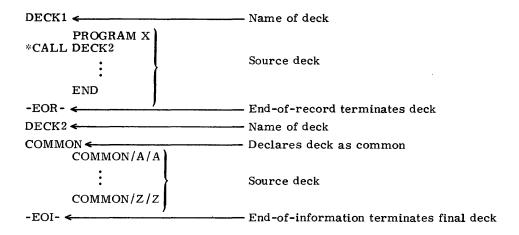


Figure 3-1. Modify Source Deck

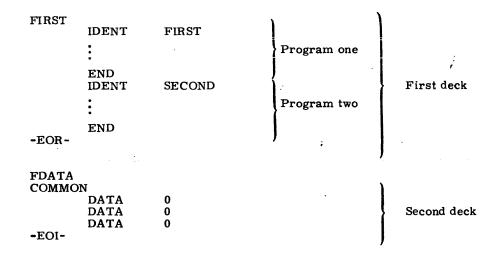


Figure 3-2. Deck with Several Programs

CREATE - CREATE PROGRAM LIBRARY

When Modify encounters this directive, it writes the contents of the named file from its current position until it encounters an end-of-file onto a scratch file in program library format with a directory. CREATE provides a means of initially creating a program library for subsequent modification, for adding decks to the program library, or for replacing decks on the program library. †

Format:

*CREATE file

file Name of file containing one or more source decks. A format error occurs if the name of the file is omitted from the directive. This file must be local to the user's job.

OPLFILE - DECLARE ADDITIONAL OPL FILES

The OPLFILE directive specifies additional files, already in program library format, that Modify logically merges with any existing program library. The existing library is made up of the old program library declared on the Modify control statement (P parameter) and/or other program library files established internally by CREATE or COPYPL. †

The total number of files declared by OPLFILE directives cannot exceed 20 files. Additional files are ignored with the message:

TOO MANY OPL FILES.

Format:

*OPLFILE file₁, file₂,..., file_n

file. Names of one or more files in program library format to be merged logically with the existing program library.

COPYPL — COPY PROGRAM LIBRARY TO SCRATCH

The COPYPL directive copies records (decks) already in program library format to an internal scratch file which Modify logically merges with any existing program library. † Modify builds a directory for this file as it is copied, ignoring any existing directory on the file from which the copy is made. All or part of the file can be copied. The file may reside on either mass storage or magnetic tape. Modify ignores all records on the file which are not in program library format.

Format:

*COPYPL file, deckname

file

Name of file containing decks in program library format, with or without directory, and with or without other records in nonprogram library format.

deckname

Optional; name of last deck (record) to be copied. If deckname is omitted from directive, or is not found on file, Modify copies all decks from the file starting at the current file position.

[†] If the resulting program library contains two or more decks having the same name, the last one introduced to Modify takes precedence; that is, the previous deck is logically replaced.

COPY — COPY PROGRAM LIBRARY TO OPL

The COPY directive performs the same functions as the COPYPL directive, with the following differences:

- The records (decks) are copied to the old program library file declared on Modify control statement (P parameter). If P=0 is specified on the Modify control statement, the use of the COPY directive is not allowed.
- Modify performs an EVICT on the old program library file before the copy takes place. Hence, this file (if it already exists) should not contain any useful information. See the NOS Reference Manual, volume 1, for a description of EVICT.
- COPY can be preceded only by file manipulation directives.
- Only one COPY directive is allowed for each Modify execution.

COPY is useful when copying all or part of a program library residing on magnetic tape to a mass storage device, since the resulting program library file may be saved as a permanent file without having Modify create a new program library. See the NOS Reference Manual, volume 1, for a description of permanent file control statements.

Format:

*COPY file, deckname

file

Name of file containing decks in program library format, with or without directory, and with or without other records in nonprogram library format.

deckname

Optional; name of last deck (record) to be copied. If deckname is omitted from directive, or is not found on file, Modify copies all decks from the file, starting at the current file position.

WIDTH — SET LINE WIDTH ON COMPILE FILE

The WIDTH directive allows the user to set the width of lines prior to the modify program library and write compile phase. The last (or only) WIDTH directive encountered on the directives file is used during the compile phase until a compile file WIDTH is encountered. If text is being inserted, the WIDTH directive is left in the text stream and is later processed as a compile file directive. WIDTH can occur anywhere in the directive file.

Format:

*WIDTH n

n Number of columns preceding sequence information on compile file and source file. Modify allows a maximum of 100 columns. During initialization of Modify, width is preset to 72.

NOSEQ - NO SEQUENCE INFORMATION

The NOSEQ directive allows the user to set the no sequence flag prior to the write compile phase. When no sequencing is requested, Modify does not include sequence information on the compile file. A SEQ directive encountered during the write compile phase clears the no sequence flag. If text is being inserted, the NOSEQ directive is inserted into the text stream and processed as a compile file directive.

FORMAT:

*NOSEQ

INITIALIZATION DIRECTIVES EXAMPLES

Figures 3-3 and 3-4 illustrate the creation of program libraries and the use of several initialization directives. Figure 3-3 is a detailed terminal session; figure 3-4 represents the same job formatted for batch input. The user can submit the batch origin job to obtain and examine output produced by Modify and FORTRAN

```
User selects batch subsystem, requesting
batch,45000 ←
                                                   45000 words of CM.
SRFL,45000.
/old,mainp
/lnh,r
DECK1
***
      MAIN PROGRAM
      PROGRAM MAIN (OUTPUT)
                                                    Listing of source file, showing end-of-record
      PRINT*, "BEGIN MAIN PROGRAM."
                                                    marks, to be used to create program library.
      CALL SUB1
                                                    Notice required deck names.
      PRINT*, "END MAIN PROGRAM."
      STOP
      END
---EOR---
DECK3
***
      EMPTY DECK
--EOR--
                                                    Modify statement to create program library
/modify,p=0,l=0,f,n=mainpl,c=0 \leftarrow
                                                    with name MAINPL. MAINPL is the result
  *create mainp
                                                    of converting the source text file MAINP to
                                                    program library format.
 MODIFICATION COMPLETE.
/catalog,mainpl,r
           CATALOG OF MAINPL
                                        FILE
    REC
                                    LENGTH
                                                CKSUM
           NAME
                      TYPE
                                                            DATE
           DECK1
                       OPL
                            (64)
                                         30
                                                  4476
                                                         76/01/22.
       2
           DECK3
                       OPL
                            (64)
                                                  1725
                                                          76/01/22.
       3
           OPL
                       OPLD
                                          5
                                                  1310
                                                          76/01/22.
                                                    The catalog utility is a convenient means of
           * EOF *
                           SUM =
                                         41
                                                    determining the decks and their types that
                                                    were written on the program library. Refer
 CATALOG COMPLETE.
                                                    to the NOS Reference Manual, volume 1, for
                                                    information on the CATALOG control state-
                                                    ment.
/save, mainpl
/get,subl
/copycf, subl
DECK2
      SUBROUTINE 1
***
      SUBROUTINE SUB1
                                                            Another source deck that the user wishes to
       PRINT*, "ENTER SUBROUTINE 1." ←
                                                            maintain on a separate program library.
       CALL SUB2
      PRINT*, "EXIT SUBROUTINE 1."
       RETURN
      END
 END OF INFORMATION ENCOUNTERED.
/rewind, subl
$REWIND, SUB1.
                                                            Modify statement to create program library
/modify,p=0,1=0,f,n=altpl1,c=0 ←
                                                            ALTPL1.
  *create subl
 MODIFICATION COMPLETE.
/catalog,altpll,r
           CATALOG OF ALTPL1
                                         FILE
                                                   1
                                    LENGTH
                                                 CKSUM
     REC
                                                            DATE
           NAME
                       TYPE
           DECK2
                       OPL
                                         30
                                                  5013
                                                          76/01/22.
       1
                            (64)
                                                          76/01/22.
       2
           OPL
                       OPLD
                                          3
                                                  2117
       3
           * EOF *
                                         33
                           SUM =
 CATALOG COMPLETE.
                                                             User obtains alternate program library that
/get,altpl2 ←
                                                            he had created at an earlier session.
/catalog,altpl2,r
           CATALOG OF ALTPL2
                                         FILE
                                                   1
     REC
                                    LENGTH
                                                 CKSUM
                                                            DATE
           NAME
                       TYPE
           DECK3
                                                  0100
                       OPI.
                            (64)
                                         25
                                                          76/01/21.
                       OPLD
                                                          76/01/21.
       2
           OPL
                                                  2517
                                          3
       3
           * EOF *
                           SUM =
                                         30
```

Figure 3-3. Initialization Directive Examples (Sheet 1 of 2)

```
1
 CATALOG COMPLETE.
                                                           Program library MAINPL is renamed OPL.
/rename,opl=mainpl <
                                                           In this manner, the P parameter is not needed
$RENAME, OPL=MAINPL.
                                                           on the Modify statement.
/modify,f,l=Ø,n=mainpl ←
? *oplfile altpll
                                                           Modify run to merge OPL with program library
? *copypl altpl2,deck3
                                                           ALTPL1 and then use ALTPL2 to replace deck
                                                           DECK3 on OPL. The compile output of MAINPL
 MODIFICATION COMPLETE.
                                                           is written on the default file COMPILE.
/catalog,mainpl,r
           CATALOG OF MAINPL
                                        FILE
    REC
           NAME
                                   LENGTH
                                               CKSUM
                                                           DATE
                      TYPE
           DECK1
                      OPL
                            (64)
                                        30
                                                 4476
                                                        76/01/22.
                            (64)
                                        25
                                                 0100
                                                        76/01/21.
      2
           DECK3
                      OPL
                                                        76/01/22.
      3
           DECK2
                      OPL
                            (64)
                                        30
                                                 5013
                                                        76/01/22.
      4
           OPL
                      OPLD
                                                 5011
      5
           * EOF *
                          SUM =
                                      114
 CATALOG COMPLETE.
/replace, mainpl
/copycf,compile
      MAIN PROGRAM
                                                                                DECK1
                                                                                               1
      PROGRAM MAIN (OUTPUT)
                                                                                DECK1
                                                                                               2
       PRINT*, "BEGIN MAIN PROGRAM."
                                                                                DECK1
                                                                                               3
       CALL SUB1
                                                                                               4
                                                                                DECK1
       PRINT*, "END MAIN PROGRAM."
                                                                                DECK1
                                                                                               5
                                                                                               6
                                                                                DECKI
      STOP
       END
                                                                                DECK1
                                                                                               7
       SUBROUTINE 2
                                                                                DECK3
                                                                                               1
                                                Listing of compile file
       SUBROUTINE SUB2
                                                                                DECK3
                                                                                               2
      PRINT*, "ENTER SUBROUTINE 2."
PRINT*, "EXIT SUBROUTINE 2."
                                                created by Modify.
                                                                                DECK3
                                                Notice sequencing
                                                                                               4
                                                                                DECK3
       RETURN
                                                information.
                                                                                DECK3
                                                                                               5
                                                                                DECK 3
                                                                                               6
       END
***
       SUBROUTINE 1
                                                                                DECK2
                                                                                               1
       SUBROUTINE SUB1
                                                                                DECK2
                                                                                               2
       PRINT*, "ENTER SUBROUTINE 1."
                                                                                DECK2
                                                                                               3
       CALL SUB2
                                                                                DECK2
       PRINT*, "EXIT SUBROUTINE 1."
                                                                                               5
                                                                                DECK2
       RETURN
                                                                                DECK2
                                                                                               6
                                                                                DECK2
       END
 END OF INFORMATION ENCOUNTERED.
/rewind,compile
SREWIND, COMPILE.
                                                           Compile file is used as input to FORTRAN
/ftn,i=compile,l=0 ←
                                                           Extended compiler.
       .145 CP SECONDS COMPILATION TIME
/lgo
 BEGIN MAIN PROGRAM.
 ENTER SUBROUTINE 1.
 ENTER SUBROUTINE 2.
 EXIT SUBROUTINE 2.
                                                          -Execution of FORTRAN program.
 EXIT SUBROUTINE 1.
 END MAIN PROGRAM.
       .006 CP SECONDS EXECUTION TIME
```

Figure 3-3. Initialization Directive Examples (Sheet 2 of 2)

USER(USERNUM, PASSWRD, FAMILY) CHARGE (CHARNUM, PROJNUM) OLD(MAINP) COPYSBF(MAINP) MODIFY(P=0, F, N=MAINPL, C=0) CATALOG(MAINPL, R) SAVE(MAINPL) GET(SUB1) COPYSBF(SUB1) REWIND(SUB1) MODIFY(P=0, F, N=ALTPL1, C=0) CATALOG(ALTPL1, R) GET(ALTPL2) CATALOG(ALTPL2,R) RENAME(OPL=MAINPL) MODIFY(F, N=MAINPL) CATALOG(MAINPL, R) REPLACE(MAINPL) COPYSBF(COMPILE) REWIND(COMPILE) FTN(I=COMPILE) LGO. -EOR-*CREATE MAINP -EOR-*CREATE SUB1 -EOR-*OPLFILE ALTPL1 *COPYPL ALTPL2, DECK3 -EOI-

Figure 3-4. Batch Job Creating Program Libraries

Modification directives and their accompanying insertion lines are placed on the directives file after the last initialization directive. The first occurrence of a modification directive terminates the initialization phase.

The following modification directives assign a modification name to the corrections being made, identify the deck being modified, and give the modification set name to be used when the short form of the line identifiers is used.

IDENT Specifies modification name

to be assigned to new modifi-

cation set.

DECK Identifies deck to be altered.

MODNAME Identifies modification set

within deck to be modified when short form of line identifier is used and the modification name is different from that used in the last IDENT or

MODNAME directive.

The following modification directives are used for inserting and deleting lines.

DELETE or D Deactivates lines and optionally

inserts lines in their place.

RESTORE Reactivates lines and optionally

inserts text after them.

INSERT or I Inserts lines after specified

line.

These directives indicate to Modify that:

- New lines are to be inserted into the deck and sequenced according to the correct modification set identifier.
- Old lines are to be deleted.

While inserting, Modify interprets file manipulation directives (for example, READPL changes the source of insertion lines but does not terminate insertion). Insertion terminates when Modify next encounters another modification directive or end-of-record.

Insertion lines can include compile file directives. These directives are not interpreted but are inserted as if they were text; the prefix character written on the program library is that specified on the directive.

Other directives described in this section include:

YANK Deactivate modification set.

UNYANK Reactivate modification set.

PURDECK Remove all lines in a deck.

IGNORE

Ignore subsequent modifica-

tions to a named deck.

EDIT

Modify and write named deck to files specified on Modify

control statement.

IDENT — IDENTIFY NEW MODIFICATION SET

The IDENT directive assigns a name to a modification set. Modify does not require any IDENT directive; however, this practice is discouraged. If the directives file does not contain an IDENT directive, the system uses ****** as the modname. This default name should not be used when a new program library is made. The user can use one IDENT for several decks or can use several IDENT directives for one deck. There is no restriction on the placement of IDENT within the modification directives input file.

Format:

*IDENT modname

modname

1- to 7-character modification name to be assigned to this modification set. This name causes a new entry in the modification table for each deck for which the modification set contains a DECK directive until the next IDENT. Each line inserted by this set, and each line for which the status is changed, receive a modification history byte that indexes this modname.

Normally, sequencing of new lines begins with one for each deck using the modification name. However, when the UPDATE directive is used, sequence numbers continue from deck to deck.

Omitting modname causes a format error. If modname duplicates a name previously used for modifying a deck, Modify generates the message

DUPLICATE MODIFIER NAME.

A duplicate modname or encountering modifications that refer to this modification name prior to this *IDENT modname cause a fatal error accompanied by the message MOD(S) TO MOD BEFORE THIS IDENT CARD.

DECK - IDENTIFY DECK TO BE MODIFIED

The DECK directive identifies the name of the deck to which subsequent modifications apply.

Format:

*DECK deckname

deckname

Name of deck for which modifications following this line apply. The modifications for this deck terminate with the next DECK directive. A DECK directive is required for each deck being modified.

If the deckname is not found, Modify flags the error with the message

UNKNOWN DECK.

Omitting the deckname causes a format error.

MODNAME — IDENTIFY MODIFICATION SET TO BE MODIFIED

By using the MODNAME directive, the user indicates that subsequent line identifiers for which a modification name is omitted apply to modification set modname previously applied to the deck. Subsequent directives need only the sequence number for the modification set. The system assumes that the line is in set modname of the deck being modified.

A MODNAME directive is effective only to the next deck or MODNAME directive. The hierarchy for line identifiers is such that if the MODNAME directive is used and the user wishes to return to use of the deckname as the assumed line identifier, he must restore the deckname by use of another MODNAME directive or use the long form of the line identifier, specifying the deck name. A MODNAME directive does not terminate an insertion if it is encountered in text being inserted.

Format:

*MODNAME modname

modname

Name of modification set previously applied to the deck. A line identifier that does not specify a modname is assumed to apply to this modification set. The modname remains in effect until another MODNAME or DECK directive is encountered.

DELETE - DELETE LINES

With the DELETE or D directive, the user deactivates a line or block of lines and optionally replaces it with insertion lines following the DELETE directive.

The next modification directive (or EOR) terminates insertion. File manipulation directives are interpreted and may change the source of insertion lines but do not terminate insertion and are not inserted into the deck. Insertion lines can include compile file directives.

A deactivated line remains on the library and retains its sequencing, but is not included in compile decks or source decks.

Formats:

*DELETE c or *D c *DELETE c₁, c₂ or *D c₁, c₂

Line identifier for single line to be deleted.

Line identifiers of first and last lines in sequence of lines to be deleted. c₁ must occur before c₂ on the library. Any lines in the sequence that are already in active are not affected by the DELETE.

RESTORE — REACTIVATE LINES

With the RESTORE directive, a user reactivates a line or block of lines previously deactivated through a delete or yank and optionally inserts additional lines after the restored line or block of lines. The lines to be inserted immediately follow the RESTORE directive. The next modification directive (or EOR) terminates insertion. File manipulation directives are interpreted (and may change the source of insertion lines) but do not terminate insertion. They are not inserted into the deck. Insertion lines can include compile file directives.

Formats:

*RESTORE c *RESTORE c₁, c₂

c Line identifier of single line to be restored.

°1,°2

Line identifiers of first and last lines in sequence of lines to be restored. Any lines in the sequence that are already active are not affected by the RESTORE. c₁ must occur before c₂ on the library.

INSERT — INSERT LINES

To insert new lines in the program library, use the INSERT directive. The line to be inserted immediately follows the INSERT or I directive on the directives file. The next modification directive (or EOR) terminates insertion. File manipulation directives are interpreted (and may change the source for insertion lines) but do not terminate insertion. They are not inserted into the deck. Insertion lines can include compile file directives.

Formats:

*INSERT c or *I c

c Identifies line after which new lines will be inserted.

first of two or more modification sets to be rescinded for the library. Omitting modname results in a format error.

YANK — REMOVE EFFECTS OF MODIFICATION SET

The YANK directive is used to deactivate a modification set. Modify searches the edited decks for all lines affected by the named modification set. If a line was activated by the modification set, Modify deactivates it. If a line was deactivated by the modification set, Modify reactivates it. Thus, Modify generates a new modification history byte for every line that changed status as a result of the YANK and effectively restores the edited decks to the status they had prior to modification modname or all modifications subsequent to modname.

For the first format, only the one modification set is yanked. For the second format, Modify yanks all modification sets applied after modname, provided modname appears on the edited decks. YANK or UNYANK directives contained in the yanked modification set are not rescinded.

YANK affects only those decks that are edited through the EDIT directive or the F or U options on the Modify control statement. In this way, the YANK directive can be selective.

Formats:

*YANK modname

*YANK modname, *

modname

Name of modification set previously applied to decks in the library. Omitting modname produces a format error. If Modify fails to find the modname in the modification table for the library, it issues an error.

UNYANK — RESCIND ONE OR MORE YANK DIRECTIVES

With the UNYANK directive, the user can rescind previous YANK directives. For the first format, only the one modification set is rescinded. For the second format, Modify rescinds all of the yanked modification sets, starting with modname, provided modname appears on the edited decks.

Formats:

*UNYANK modname

*UNYANK modname, *

modname

Name of only modification set to be rescinded or name of

PURDECK - PURGE DECK

A PURDECK directive causes the permanent removal of a deck or group of decks from the program library. Every line in a deck is purged, regardless of the modification set it belongs to. A deck name purged as a result of PURDECK can be reused as either a deck name or a modification name.

A PURDECK directive can be any place in the directives input. It terminates any previous correction set. Therefore, INSERT, DELETE, and RESTORE cannot follow a PURDECK directive but must come after an IDENT directive. Purging cannot be rescinded.

Format one:

*PURDECK dname, dname, dname,

dname i Deck names for decks to be purged.

Format two:

*PURDECK dname_a. $dname_b$

The deck named dnamea and all decks up to and including dnameb listed in the deck list are purged.

IGNORE - IGNORE DECK MODIFICATIONS

An IGNORE directive causes any further modification directives for the designated deck to be ignored. Modify skips modification directives other than IDENT, EDIT, and DECK. When one of these directives is encountered, Modify processes it and resumes processing the input stream. Any modification directives for the decks that precede the IGNORE directive are processed normally. The EDIT deck name(s) encountered after an IGNORE directive are checked against the current ignore list. Any EDIT deck names are deleted. If an ignored deck is encountered in the EDIT directive form deckname_a. deckname_b, the directive is flagged and is considered as having a modification error. The following message is issued.

FORMAT ERROR IN DIRECTIVE

Format:

*IGNORE dname

EDIT — EDIT DECKS

Editing is a process of modifying a deck, if modifications are encountered during the modification phase, and writing the deck on the compile file, new program library, and source file.

The three possible modes of editing are selective, full, and update. The modes are selected through Modify control statement options.

Format:

*EDIT p_1, p_2, \ldots, p_n

p_i A deckname or range of decknames in one of the following forms:

deckname

deckname, deckname

The first form requests that Modify edit a deck on the program library; the second form requests a range of decks starting with decknamea and ending with decknameb. If decknames are in the wrong sequence, Modify issues the error message:

NAMES SEPARATED BY *.* IN WRONG ORDER.

If Modify fails to find one of the decks, it issues the message:

UNKNOWN DECK - deckname.

SELECTIVE EDIT MODE

When selective editing is desired (neither F nor U selected on the Modify control statement), Modify edits only the decks specified on EDIT directives. EDIT directives cause a deck to be written regardless of whether it was corrected or not. Decks are edited in the sequence encountered on EDIT directives unless an UPDATE directive specifies otherwise. Modifications encountered during the modification phase are not incorporated in a deck if the deck is not specified on an EDIT directive. In particular, calling a common deck from within a deck being edited does not automatically result in the common deck being edited.

If decks are being replaced or new decks are added, the new decks are placed at the end of the library. Thus, a deck formerly included in an EDIT sequence will no longer lie within the sequence.

FULL EDIT MODE

When a full edit is requested (F selected on Modify control statement), Modify ignores EDIT directives. It writes all decks in the sequence encountered on the program library. This option provides for creating a complete new program library. Because the same decks that are written on the new program library are also written on the compile file, a user wishing to obtain only a partial set of decks on the compile file must request separate runs of Modify — one run for creating the new program library and one run for creating the compile file.

UPDATE EDIT MODE

If the U option is selected on the Modify control statement, Modify edits only those decks mentioned on DECK directives and ignores the EDIT directives. Thus, only decks being updated by the Modify run are written on the compile file. This mode is not normally requested when a new program library or source file is desired.

MODIFICATION DIRECTIVE EXAMPLES

Figure 4-1 is a detailed example of some of the modification directives presented in this section.

```
batch, 45000
$RFL,45000.
/get,opl=mainpl
/modify,f,l=0,n=mainpl
                                      This modification set is given name MOD1.
? *ident modl ←
? *deck deck3
? *delete deck3.1
? ***
        subroutine 2, deck deck3.
? *deck deck2
? *d 1←
                                          Refer to listing of compile file in figure 3-3
? ***
                                         to reference line sequence numbers.
        subroutine 1, deck deck2.
? *insert 3
? *
        call subroutine sub2
? *
        in deck deck2.
? *delete 7
? ***
        end deck2.
? *deck deckl
 *d 1
?
 ***
?
        main program, deck deckl.
 MODIFICATION COMPLETE.
```

Figure 4-1. Modification Directive Examples (Sheet 1 of 3)

```
/copycf,compile
      MAIN PROGRAM, DECK DECK1.
                                                                                MOD1
                                                                                              1
      PROGRAM MAIN (OUTPUT)
                                                                                DECK1
                                                                                               2
      PRINT*, "BEGIN MAIN PROGRAM."
                                                                                DECK1
                                                                                               3
      CALL SUB1
                                                                                DECK1
      PRINT*, "END MAIN PROGRAM."
                                                                                              5
                                                                                DECK1
                                                      Listing of compile
      STOP
                                                                                DECK1
                                                                                               6
                                                      file created by
      END
                                                                                DECK 1
                                                                                               7
                                                      Modify.
***
      SUBROUTINE 2, DECK DECK3.
                                                                                MOD1
                                                                                              1
      SUBROUTINE SUB2
                                                                                DECK3
                                                                                               2
      PRINT*, "ENTER SUBROUTINE 2."
                                                                                DECK3
                                                                                               3
      PRINT*, "EXIT SUBROUTINE 2."
                                                                                DECK3
      RETURN
                                                                                              5
                                                                                DECK 3
      END
                                                                                DECK3
                                                                                               6
***
      SUBROUTINE 1, DECK DECK2.
                                                                                MOD1
                                                                                              1
      SUBROUTINE SUB1
                                                                                DECK 2
                                                                                               2
      PRINT*, "ENTER SUBROUTINE 1."
                                                                                DECK2
      CALL SUBROUTINE SUB2
                                                                                MOD 1
                                                                                               2
      IN DECK DECK2.
                                                                                MOD1
                                                                                               3
      CALL SUB2
                                                                                DECK 2
                                                                                               4
      PRINT*, "EXIT SUBROUTINE 1."
                                                                                               5
                                                                                DECK2
                                                                                DECK2
      RETURN
                                                                                               6
                                      Note that user inadvertently deleted END
      END DECK2. ←
                                      statement.
                                                                                MOD1
 END OF INFORMATION ENCOUNTERED.
/modify,l=0,p=mainpl,n=mpl1,c=coml
? *ident mod2
? *deck deck2
? *restore 7
                                      Modification run to restore deleted line, and
                                      delete line MOD1.3.
? *d mod1.3
? *edit deck2
MODIFICATION COMPLETE.
/copycf,coml
                                                 Note that compile
      SUBROUTINE 1, DECK DECK2. SUBROUTINE SUB1
                                                                                MOD1
                                                 file contains only
                                                                                DECK2
                                                                                               2
                                                 edited deck(s).
      PRINT*, "ENTER SUBROUTINE 1."
                                                                                DECK2
      CALL SUBROUTINE SUB2
                                                                                MOD1
                                                                                               2
                                     - Note deleted line.
      CALL SUB2
                                                                                DECK2
      PRINT*, "EXIT SUBROUTINE 1."
                                                                                DECK2
                                                                                              5
      RETURN
                                                                                DECK2
                                    - END statement restored.
      END ←
                                                                                DECK2
                                                                                              7
***
      END DECK2.
                                                                                MOD1
END OF INFORMATION ENCOUNTERED.
/modify,1=0,p=mpl1,n=mpl2,c=com2
? *ident mod3
? *deck deck2
? *modname mod1
? *restore 3←

    Line deleted in previous Modify run is restored.

? *edit deck2
MODIFICATION COMPLETE.
/copycf,com2
      SUBROUTINE 1, DECK DECK2.
                                                                                MOD1
                                                                                DECK 2
                                                                                               2
      SUBROUTINE SUB1
      PRINT*, "ENTER SUBROUTINE 1."
                                                                                DECK2
                                                                                               3
      CALL SUBROUTINE SUB2
                                                                                MOD1
                                                                                               2
                                     -Restored line.
      IN DECK DECK2.←
                                                                                MOD1
                                                                                               3
      CALL SUB2
                                                                                DECK2
                                                                                               5
      PRINT*, "EXIT SUBROUTINE 1."
                                                                                DECK2
      RETURN
                                                                                DECK2
                                                                                               6
      END
                                                                                DECK2
                                                                                              7
      END DECK2.
                                                                                MOD1
END OF INFORMATION ENCOUNTERED.
                                          The LIBEDIT utility provides a convenient
/rewind,mainpl,mpl2
                                         means of replacing or adding records on a file.
SREWIND, MAINPL, MPL2.
                                         Refer to the NOS Reference Manual, volume 1,
/libedit,i=0,p=mainpl,l=0,b=mpl2,c#
                                         for a description of the LIBEDIT utility.
 EDITING COMPLETE.
```

Figure 4-1. Modification Directive Examples (Sheet 2 of 3)

```
/catalog, mainpl, r
           CATALOG OF MAINPL
                                       FILE
                                                 1
    REC
           NAME
                      TYPE
                                   LENGTH
                                               CKSUM
                                                          DATE
           DECK1
                      OPL
                                       37
                                                7732
                                                        76/01/22.
      1
                           (64)
            MOD1
      2
           DECK3
                      OPL
                           (64)
                                       34
                                                3117
                                                        76/01/21.
            MOD1
           DECK2
                                       55
                                                5026
                                                        76/01/22.
      3
                      OPL
                           (64)
                                  MOD3
                       MOD2
            MOD1
                                                      76/01/22.
           OPL
                      OPLD
                                       11
                                                7477
           * EOF *
                          SUM =
                                      161
 CATALOG COMPLETE.
/replace, mainpl
                                                     Temporary modification run to deactivate
/modify,l=0,p=mainpl,c=com3,n=nplx<
                                                     modification set MOD3 and selectively edit
                                                    deck DECK2.
? *ident modx
? *deck deck2
? *yank mod3
? *edit deck2
 MODIFICATION COMPLETE.
/catalog,nplx,r
           CATALOG OF NPLX
                                       FILE
                      TYPE
                                               CKSUM
    REC
                                   LENGTH
                                                          DATE
           NAME
      1
           DECK2
                      OPL (64)
                                       55
                                                6626
                                                        76/01/22.
            MOD1
                       MOD2
                                 (MOD3
                                         3
      2
           OPL
                      OPLD
                                                2117
                                                        76/01/22.
           * EOF *
      3
                          SUM =
                                       68
                                              Note that yanked modification set is enclosed in
                                              parentheses.
 CATALOG COMPLETE.
/copycf,com3
      SUBROUTINE 1, DECK DECK2.
                                                                               MOD1
                                                                                             1
      SUBROUTINE SUB1
                                                                               DECK2
                                                                                             2
      PRINT*, "ENTER SUBROUTINE 1."
                                                                               DECK2
                                                                                             3
      CALL SUBROUTINE SUB2
                                                                                             2
                                                                               MOD1
      CALL SUB2
                                                                               DECK2
      PRINT*, "EXIT SUBROUTINE 1."
                                                                               DECK2
                                                                                             5
                                                Compare with previous
      RETURN
                                                                                             6
                                                                               DECK2
                                                compile file of DECK2.
                                                                               DECK2
                                                                                             7
      END
      END DECK2.
                                                                               MOD1
 END OF INFORMATION ENCOUNTERED.
```

Figure 4-1. Modification Directive Examples (Sheet 3 of 3)

File manipulation directives allow user control over files during the initialization and modification phases. Two of these directives, READ and READPL, may be used to change the source of directives and insertion text from the directives file to an alternate file. While an insertion is in progress, a file change does not terminate insertion. Insertion continues until Modify reads the next modification directive. File manipulation directives are illegal when Modify is reading from an alternate file and result in the following message:

OPERATION ILLEGAL FROM ALTERNATE FILE INPUT.

The file manipulation directives include:

READ	Read record or group of records from specified file.
READPL	Read deck or portion of deck from program library.
BKSP	Backspace specified number of records on file.
SKIP	Skip forward specified number of records on file.
SKIPR	Skip forward past the specified record on file.
REWIND	Rewind named files.
RETURN	Return named files to system.

These operations cannot be performed on the following reserved files (or their equivalents).

INPUT	Source of directives
OUTPUT	Statistics output
COMPILE	Compile
SOURCE	Source output
OPL	Old program library
NPL	New program library
SCR1	Scratch file 1
SCR2	Scratch file 2
SCR3	Scratch file 3

These file names are reserved only through their respective Modify control statement options. For example, if the S option is not specified, the file SOURCE is not reserved and the user can use file manipulation directives specifying a file of that name. However, file names SCR1, SCR2, and SCR3 should not be used.

READ — READ ALTERNATE DIRECTIVES FILE

The READ directive causes Modify to temporarily stop reading the directives file and begin reading directives and insertion text from the specified record on the named file or current position if deckname is omitted (or *). Unless * is the deckname field, Modify reads from the alternate directives file until it encounters an end-of-record and then resumes with the next directive on the primary directives file.

If Modify is unable to find the named record, it issues the message

RECORD NOT FOUND.

Formats:

*READ file dname *READ file, *

file Name of file containing insertion text and/or directives.

dname Optional; if dname is specified, text must be in source file format; that is, the first word of record is the name of the record. Modify discards the name before processing any

text.

Optional; if specified, Modify processes all records on the file up to an end-of-file or a zero-length record. These records must be in source file

format.

READPL - READ PROGRAM LIBRARY

The READPL directive causes Modify to temporarily stop reading the directives file and begin reading directives and insertion text from the specified Modify deck. It allows a user to insert text from one deck on the program library into another program, or to move text within a program.

Formats:

*READPL dname
*READPL dname, c₁, c₂

dname Name of deck on old program library.

c₁, c₂ Portion of deck to be read; must be more than one line.

60450100 B

Modify inserts all the active lines in the deck or portion of the deck specified by the READPL. If c1, c2 are omitted, it reads the entire deck before returning to the directive file.

NOTE

During processing of the READPL directive, Modify does not perform any modifications to the text in the deck it is reading. If the user wishes the new text to be modified, he must make the corrections to the deck into which the text is being inserted; that is, the text is taken from the deck exactly as it is on the program library.

BKSP — **BACKSPACE** FILE

The BKSP directive repositions the named file one or more logical records in the reverse direction. It does not backspace beyond the beginning-of-information.

Formats:

*BKSP file *BKSP file.n

file

Name of file to be positioned.

n

Number of records to be skipped in the reverse direction. If n is omitted, Modify backspaces one record.

SKIP - SKIP FORWARD ON FILE

The SKIP directive repositions the named file forward one or more logical records. If an end-of-information is encountered before the requested number of records has been skipped, the file is positioned at the end-of-information.

Formats:

*SKIP file

*SKIP file, n

file n Name of file to be positioned.

Number of records to be skipped in the forward direction. If n is omitted, Modify skips one record.

SKIPR - SKIP FORWARD PAST RECORD

The SKIPR directive repositions the named file forward past the specified logical record. It does not position the file past the end-of-information. If Modify is unable to locate the record in the forward search, it positions the file at the end-of-information and issues the message

RECORD NOT FOUND.

Format:

*SKIPR file, rname

file

Name of file to be positioned.

rname

Name of record on file that file

is positioned after.

REWIND - REWIND FILES

The REWIND directive repositions one or more files to their first records.

Format:

*REWIND file₁, file₂,..., file_n

file;

Names of files to be rewound.

RETURN — RETURN FILES TO SYSTEM

The RETURN directive immediately returns files to the operating system.

Format:

*RETURN file, file, ..., file,

file,

Names of file to be returned.

FILE MANIPULATION DIRECTIVE EXAMPLES

Figure 5-1 illustrates several of the file manipulation directives discussed in this section.

```
batch, 45000
$RFL,45000.
/old,dirfil
/lnh,r
       PRINT*, "LINE 1 ADDED BY MODIFICATION SET MODX."
      PRINT*, "LINE 2 ADDED BY MODIFICATION SET MODX."
--EOR--
                                                              -Alternate directives file.
DECKX
      PRINT*, "LINE 3 ADDED BY MODIFICATION SET MODX."
--EOR---
*EDIT DECK1
*EDIT DECK2
*EDIT DECK3
---EOR---
/old.opl=mainpl
/get,dirfil
/modify,l=0,n=newpl,c=comx
? *skip dirfil,2
? *ident modx
? *deck deck2
? *i 2
? *read dirfil,deckx
? *bksp dirfil,2
? *deck deck3
? *i 3
                                        File manipulation directives.
? *read dirfil
? *rewind dirfil
? *deck deckl
? *i 4
? *read dirfil
? *skipr dirfil,deckx
? *read dirfil
? *return dirfil
MODIFICATION COMPLETE.
/copycf,comx
      MAIN PROGRAM, DECK DECK1.
                                                                                     MOD1
       PROGRAM MAIN (OUTPUT)
                                                                                     DECK1
                                                                                                    2
       PRINT*, "BEGIN MAIN PROGRAM." CALL SUB1
                                                                                                    3
4
                                                                                     DECK1
                                                                                     DECK1
       PRINT*, "LINE 1 ADDED BY MODIFICATION SET MODX." PRINT*, "END MAIN PROGRAM."
                                                                                     MODX
                                                                                                    1
                                                                                     DECK1
                                                                                                    5
       STOP
                                                                                     DECK 1
       END
                                                                                     DECK1
                                                                                                    7
***
       SUBROUTINE 1, DECK DECK2.
                                                                                     MOD1
       SUBROUTINE SUB1
                                                                                     DECK2
       PRINT*, "LINE 3 ADDED BY MODIFICATION SET MODX." PRINT*, "ENTER SUBROUTINE 1."
                                                                                     MODX
                                                                                                    3
                                                                                     DECK2
       CALL SUBROUTINE SUB2
                                                                                     MOD1
                                                                                                    3
       IN DECK DECK2.
                                                                                     MODI
                                                   Compile file containing
       CALL SUB2
                                                                                     DECK2
                                                  modifications from
       PRINT*, "EXIT SUBROUTINE 1."
                                                                                                    5
                                                                                     DECK2
                                                  alternate directives
                                                                                                    6
       RETURN
                                                                                     DECK 2
                                                  file.
                                                                                     DECK2
       END
       END DECK2.
                                                                                     MOD1
       SUBROUTINE 2, DECK DECK3.
                                                                                     MOD1
       SUBROUTINE SUB2
                                                                                     DECK3
       PRINT*, "ENTER SUBROUTINE 2."
PRINT*, "LINE 2 ADDED BY MODIFICATION SET MODX."
PRINT*, "EXIT SUBROUTINE 2."
                                                                                     DECK3
                                                                                                    3
                                                                                     MODX
                                                                                                    1
                                                                                     DECK3
       RETURN
                                                                                     DECK3
                                                                                                    5
       END
                                                                                     DECK3
                                                                                                    6
 END OF INFORMATION ENCOUNTERED.
```

Figure 5-1. File Manipulation Directive Examples (Sheet 1 of 2)

```
/catalog,newpl,r
           CATALOG OF NEWPL
                                        FILE
    REC
           NAME
                      TYPE
                                    LENGTH
                                                CKSUM
                                                           DATE
      1
           DECK1
                      OPL (64)
                                        47
                                                 7152
                                                         76/01/22.
                       MODX
            MOD1
                           (64)
       2
           DECK2
                      OPL
                                        65
                                                 6115
                                                         76/01/22.
                       MOD2
                                  MOD3
                                              MODX
            MOD1
                      OPL (64)
MODX
       3
           DECK3
                                        44
                                                 7430
                                                         76/01/21.
            MOD1
                      OPLD
                                         7
                                                 7403
                                                         76/01/23.
       4
           OPL
       5
           * EOF *
                           SUM =
                                       207
1
 CATALOG COMPLETE.
/rewind,comx
SREWIND, COMX.
/ftn,i=comx,1=0
.215 CP SECONDS COMPILATION TIME
/lgo
 BEGIN MAIN PROGRAM.
 LINE 3 ADDED BY MODIFICATION SET MODX.
 ENTER SUBROUTINE 1.
 ENTER SUBROUTINE 2.
 LINE 2 ADDED BY MODIFICATION SET MODX.
 EXIT SUBROUTINE 2.
                                                     Execution of modified program.
 EXIT SUBROUTINE 1.
LINE 1 ADDED BY MODIFICATION SET MODX.
 END MAIN PROGRAM.
       .009 CP SECONDS EXECUTION TIME
```

Figure 5-1. File Manipulation Directive Examples (Sheet 2 of 2)

The directives described in this section provide user control during the write compile file phase. These directives are interpreted at the time the program library decks are written onto the compile file. A call for a common deck results in the deck being written on the compile file. Other directives allow control of file format.

The user can prepare his original source deck with compile file directives embedded in it, or he can insert compile file directives into program library decks as a part of a modification set. Compile file directives are not recognized when they are on the directives file; they do not terminate insertion, but are simply considered as text lines to be inserted.

Compile file directives include:

CALL	Write called deck onto com-
	pile file.

FCALL	Write called deck onto com-
	pile file if name is defined.

fined.

CALLALL Write all decks onto compile

file that have deckname beginning with specified character string.

IF Include lines in compile file

if specified attribute is true and until a reversal directive is encountered (ELSE or

ENDIF).

ELSE Reverse an IF directive con-

ditional range.

ENDIF Terminate an IF directive

conditional range.

COMMENT Generate COMMENT pseudo

instruction for COMPASS.

WIDTH Define number of columns

preceding sequence informa-

tion on compile file.

NOSEQ Specify no sequence infor-

mation on compile file.

Specify sequence informa-SEQ

tion on compile file.

WEOR Write end-of-record on com-

pile file.

CWEOR Write end-of-record on com-

pile file if the buffer is not

empty.

WEOF

Write end-of-file on compile file.

NOTE

A common deck cannot call another common deck. That is, if the directives CALL, IFCALL, NIFCALL, or CALL-ALL are in a common deck, they are ignored.

CALL - CALL COMMON DECK

Modify places a copy of the requested deck on the compile file. It does not copy the request to the compile file. However, the new program library and the source file contain the CALL directive.

Format:

*CALL deckname

deckname Name of common deck to be

written on compile file.

IFCALL - CONDITIONALLY CALL **COMMON DECKS**

Modify places a copy of the requested deck on the compile file if the conditional name has been defined on a DEFINE directive during the modification phase. If the name has not been defined, the common deck is not written on the compile file. Modify does not copy the IFCALL directive to the compile file.

Format:

*IFCALL name, deckname

name 1- to 7-character conditional

name.

deckname Name of common deck to be

written on compile file if name

is defined

NIFCALL - CONDITIONALLY CALL COMMON DECKS

Modify places a copy of the requested deck on the compile file if the conditional name has not been defined (refer to DEFINE directive, section 7) during the modification phase. If the name has been defined, the common deck is not written on the compile file.

Format:

*NIFCALL name, deckname

name

1- to 7-character conditional

name.

deckname

Name of common deck to be written on compile file if

name is not defined.

CALLALL — CALL RELATED COMMON DECKS

Modify places a copy on the compile file of every deck name beginning with the specified character string.

Format:

*CALLALL string

IF - TEST FOR CONDITIONAL RANGE

Modify tests the specified condition and, if true, writes all following lines onto the compile file until encountering a reversal (ELSE) or termination (ENDIF) directive. If the condition is false, the lines are skipped until a reversal or termination directive is encountered. Lines skipped in such a range are treated as inactive.

Format:

*IF atr, name, value

atr

Attribute; must be one of the following:

DEF UNDEF EQ NE name defined name undefined name equal to value name not equal to

value

ELSE - REVERSE CONDITIONAL RANGE

ELSE is a conditional range reversal directive. When encountered, the effects of a previous IF directive are reversed. An ELSE directive encountered without an IF range in progress is diagnosed as an error.

Format:

*ELSE

ENDIF — TERMINATE CONDITIONAL RANGE

ENDIF is a conditional range termination directive. When encountered, the effects of a previous IF directive are terminated. An ENDIF directive encountered without an IF range in progress is diagnosed as an error.

Format:

*ENDIF

COMMENT - CREATE COMMENT LINE

This directive causes Modify to create a COMPASS language COMMENT pseudo instruction (beginning in column 3) in the following format. Modify obtains the dates from the operating system.

LOCATION	OPERATION	VARIABLE SUBFIELDS	
COMMENT	crdate	moddate	comments

crdate

Creation date in the format

 $\Delta yy/mm/dd$.

moddate

Modification date in the format

 $\Delta yy/mm/dd$.

Format:

*COMMENT comments

comments Character string.

WIDTH — SET LINE WIDTH ON COMPILE FILE

The WIDTH directive allows the user to change the width of lines during the compile phase. Modify uses the new width until it encounters another WIDTH directive.

Format:

*WIDTH n

n

Number of columns preceding sequence information on compile file and source file.

Modify allows a maximum of 100 columns.

NOTE

During initialization of Modify, width is set to 72; additional columns of data are truncated.

NOSEQ - NO SEQUENCE INFORMATION

The NOSEQ directive allows the user to set the no sequence flag during the write compile file phase. When no sequence information is requested, Modify does not include sequence information on the compile file. A SEQ directive encountered subsequent to NOSEQ resumes sequencing.

Format:

*NOSEQ

SEQ - INCLUDE SEQUENCE INFORMATION

The SEQ directive allows the user to clear the no sequence flag during the write compile file phase and to begin placing sequence information on the compile file. A NOSEQ directive encountered subsequent to a SEQ sets the no sequence flag.

Format:

*SEQ

WEOR - WRITE END OF RECORD

Modify unconditionally writes an end-of-record on the compile file when encountering the WEOR directive.

Format:

*WEOR

CWEOR — CONDITIONALLY WRITE END OF RECORD

Modify writes an end-of-record on the compile file if information has been placed in the buffer since the last end-of-record was written.

Format:

*CWEOR

WEOF - WRITE END OF FILE

Modify writes an end-of-file on the compile file.

Format:

*WEOF

COMPILE FILE DIRECTIVE EXAMPLES

Figure 6-1 illustrates several of the compile file directives presented in this section.

```
batch,45000
$RFL,45000.
/old,opl=mainpl
/get,csub
                                   Copy of source file to be incorporated into
/copycr,csub←
                                  program library.
DECK4
           IDENT
                   SUB3
           ENTRY
                   SUB3
*COMMENT
           CALL DECK DECK5
           CALL COMMON DECK.
*CALL
                                  · Notice call to common deck DECK5.
           DECK5 ←
 SUB3
           DATA
                                 ENTRY/EXIT
           ORIGIN JOT
           ΕQ
                   SUB3
                                 RETURN
           USE
                   //
 JOT
           BSS
           END
 COPY COMPLETE.
/copycr,csub
DECK5
COMMON
 ORIGIN
           MACRO
                   A
                   66B
                                 GET JOB ORIGIN
           SAl
           MXØ
                   24
                   -x0*x1
           BX6
                   24
           AX6
           SA6
                                 STORE JOB ORIGIN
                   A
           ENDM
 COPY COMPLETE.
/modify,f,p=0,l=0,n=mainpl,c=coml,s=mainp
? *oplfile opl
  *rewind csub
? *create csub
                                   Modify run to create new program library
?
  *ident mod4
                                   consisting of source file and OPL.
?
  *deck deckl
? *i 2
         common jot
7
?
  *i 3
?
         call sub3
         if(jot.eq.3)print*,"time-sharing job."
if(jot.ne.3)print*,"batch job."
?
?
  *deck deck4
?
?
  *i 0
? *weor
?
  *deck deck3
                                    Addition of compile file directives.
? *i 0
? *weor
? *deck deck2
? *i Ø
?
  *weor
 MODIFICATION COMPLETE.
/catalog, mainpl, r
           CATALOG OF MAINPL
                                         FILE
                                                   1
                                     LENGTH
                                                 CKSUM
                                                            DATE
    REC
                       TYPE
           NAME
                       OPL (64)
                                         61
                                                  3171
                                                          76/01/22.
       1
           DECK1
            MOD1
                        MOD4
                                         37
                                                  2333
                                                          76/01/21.
                       OPL (64)
       2
           DECK3
            MOD1
                        MOD4
                                                  5455
                                                          76/01/22.
                                         60
       3
           DECK 2
                       OPL
                             (64)
                                    MOD3
                                               MOD4
                        MOD2
            MOD1
           DECK4
                       OPL (64)
                                         47
                                                  5063
                                                           76/01/23.
             MOD4
                                                           76/01/23.
                                         27
                                                   6354
           DECK5
                       OPLC (64)
                                         13
                                                   3706
                                                           76/01/23.
                       OPLD
           OPL
                                        311
       7
            * EOF *
                            SUM =
 CATALOG COMPLETE.
```

Figure 6-1. Compile File Directive Examples (Sheet 1 of 3)

```
/copycr,coml
      MAIN PROGRAM, DECK DECK1.
                                                                                MOD1
                                                                                              1 2
      PROGRAM MAIN (OUTPUT)
                                                                                DECK1
                                                                                              1
      COMMON JOT
                                                                                MOD4
      PRINT*, "BEGIN MAIN PROGRAM."
                                                                                DECK1
                                                                                              3
      CALL SUB3
                                                                                MOD4
      IF (JOT.EQ.3) PRINT*, "TIME-SHARING JOB."
                                                                                MOD4
                                                                                              3
      IF (JOT.NE.3) PRINT*, "BATCH JOB."
                                                                                MOD4
                                                                                              4
      CALL SUB1
                                                                                DECK1
                                                                                              5
      PRINT*, "END MAIN PROGRAM."
                                                                                DECK1
      STOP
                                                                                              6
                                                                                DECK1
      END
                                                                                              7
                                                                                DECK1
COPY COMPLETE.
/copycr,coml
      SUBROUTINE 2, DECK DECK3.
                                                                                MOD1
                                                                                              1
                                                 Listing of compile file.
      SUBROUTINE SUB2
                                                                                              2
                                                                                DECK3
      PRINT*, "ENTER SUBROUTINE 2."
PRINT*, "EXIT SUBROUTINE 2."
                                                 Notice separation into
                                                                                              3
                                                                                DECK3
                                                 records.
                                                                                              4
                                                                                DECK3
      RETURN
                                                                                DECK3
                                                                                              5
                                                                                              6
      END
                                                                                DECK3
COPY COMPLETE.
/copyer.coml
      SUBROUTINE 1, DECK DECK2.
                                                                                MOD1
                                                                                              1
      SUBROUTINE SUB1
                                                                                DECK2
                                                                                              2
      PRINT*, "ENTER SUBROUTINE 1."
                                                                                              3
                                                                                DECK 2
      CALL SUBROUTINE SUB2
                                                                                MOD1
                                                                                              2
                                                                                              3
      IN DECK DECK2.
                                                                                MOD1
      CALL SUB2
                                                                                DECK2
                                                                                              4
      PRINT*, "EXIT SUBROUTINE 1."
                                                                                              5
                                                                                DECK 2
      RETURN
                                                                                              6
                                                                                DECK2
                                                  Notice that Modify has
                                                                                              7
      END
                                                                                DECK2
                                                  replaced *COMMENT
      END DECK2.
                                                                                              4
                                                                                MOD1
                                                  directive with COMPASS
 COPY COMPLETE.
                                                  COMMENT statement on
/copycr,coml
                                                  compile file.
                                                                                DECK4
                                                                                              1
           IDENT
                  SUB3
           ENTRY
                  SUB3
                                                                                DECK4
                                                                                              2
                                                                                              3
 COMMENT 76/01/23. 76/01/23. CALL DECK DECK5
                                                                                DECK4
          CALL COMMON DECK.
                                                                                DECK4
                                                                                              Ą
          MACRO
                                                                                DECK5
                                                                                              1
ORIGIN
                                                                                              2
          SAl
                  66B
                                GET JOB ORIGIN
                                                                                DECK5
                                                  *CALL DECK5 is re-
                                                                                              3
          MXØ
                  24
                                                                                DECK5
                                                  placed by contents of
          BX6
                  -x0*x1
                                                                                DECK5
                                                                                              4
                                                  common deck.
          AX6
                  24
                                                                                DECK5
                                                                                              5
                                                                                              6
                                STORE JOB ORIGIN
          SAS
                  Α
                                                                                DECK5
                                                                                DECK5
                                                                                              7
          ENDM
 SUB3
                                ENTRY/EXIT
                                                                                              6
          DATA
                  Ø
                                                                                DECK4
          ORIGIN JOT
                                                                                DECK4
                                                                                              7
                                                                                              8
                  SUB3
                                RETURN
                                                                                DECK4
          EO
          USE
                                                                                DECK4
                                                                                              q
 JOT
          BSS
                                                                                DECK4
                                                                                             10
           END
                                                                                DECK4
                                                                                             11
 COPY COMPLETE.
/copycr,coml
 END OF INFORMATION ENCOUNTERED.
 /replace,mainpl
/pack,coml
  PACK COMPLETE.
/ftn,i=coml,l=0
       .503 CP SECONDS COMPILATION TIME
  BEGIN MAIN PROGRAM.
  TIME-SHARING JOB.
  ENTER SUBROUTINE 1
  ENTER SUBROUTINE 2.
  EXIT SUBROUTINE 2.
  EXIT SUBROUTINE 1.
  END MAIN PROGRAM.
       .009 CP SECONDS EXECUTION TIME
/primary,mainp
SPRIMARY, MAINP.
```

Figure 6-1. Compile File Directive Examples (Sheet 2 of 3)

60450100 B

```
/lnh,r
DECK1
***
       MAIN PROGRAM, DECK DECKI.
       PROGRAM MAIN (OUTPUT)
       COMMON JOT
       PRINT*, "BEGIN MAIN PROGRAM."
       CALL SUB3
       IF (JOT.EO.3) PRINT*, "TIME-SHARING JOB." IF (JOT.NE.3) PRINT*, "BATCH JOB."
       CALL SUB1
       PRINT*, "END MAIN PROGRAM."
       STOP
       END
--EOR--
                                                                Contents of source file created by Modify.
DECK3
*WEOR
       SUBROUTINE 2, DECK DECK3. SUBROUTINE SUB2
       PRINT*, "ENTER SUBROUTINE 2."
PRINT*, "EXIT SUBROUTINE 2."
       RETURN
       END
--EOR--
DECK 2
*WEOR
       SUBROUTINE 1, DECK DECK2.
       SUBROUTINE SUB1
       PRINT*, "ENTER SUBROUTINE 1."
       CALL SUBPOUTINE SUB2
       IN DECK DECK2.
       CALL SUB2
       PRINT*, "EXIT SUBROUTINE 1."
       RETURN
       END
***
       END DECK2.
--EOR--
DECK4
*WEOR
            IDENT SUB3
            ENTRY SUB3
*COMMENT
            CALL DECK DECK5
                                                                Note that source file contains call to common
            CALL COMMON DECK.
*CALL
            DECK5
                                                                deck.
 SUB3
                                   ENTRY/EXIT
            DATA
            ORIGIN JOT
            EÇ
                    SUB3
                                   RETURN
                    1/
            USE
 JOT
            BSS
            END
---EOR---
DECK5
COMMON
            MACRO
 ORIGIN
            SAl
                    66B
                                   GET JOB ORIGIN
                    24
-X0*X1
            MX9
BX6
                    24
            AX6
            SA6
                                   STORE JOB ORIGIN
                    A
            ENDM
--EOR---
```

Figure 6-1. Compile File Directive Examples (Sheet 3 of 3)

The directives described in this section provide extended features. They can be any place in the directive file for either creation or correction and primarily affect the operating features of Modify.

/ List comment.

PREFIX Changes prefix character for

directives other than compile

file directives.

PREFIXC Changes prefix character for

compile file directives.

INWIDTH Sets width of input line to be

compressed.

DEFINE Defines name under which sub-

sequent IFCALL directive may cause a common deck to be written, or NIFCALL may prevent a common deck from

being written.

MOVE Moves decks on new program

library.

UPDATE Specifies editing sequence

and modification set number-

ing.

/ - LIST COMMENT

Other than being copied onto the Modify statistics (list) output, a comment line is ignored. It can occur any place in the directives file.

Format:

*/ comment

Example:

*/ ******MODIFICATIONS*****

PREFIX — CHANGE MODIFY DIRECTIVES PREFIX

The PREFIX directive resets the prefix character for subsequent Modify directives. It does not affect the prefix of compile file directives. When Modify is initialized, the character is preset to *. Modify uses * if a PREFIX directive is not used.

Format:

*PREFIX x

x Character used in first column of directive (except compile file directive). A blank char-

acter is illegal.

PREFIXC — CHANGE COMPILE FILE DIRECTIVES PREFIX

The PREFIXC directive resets the compile directive character so that only compile file directives with the x prefix are recognized. If a PREFIXc directive is not encountered, the default (*) is used.

Format:

*PREFIXC x

х

Character used in first column of compile file directive. A blank character is illegal.

INWIDTH - SET WIDTH OF INPUT TEXT

The INWIDTH directive allows the user to set the width of input text from primary and alternate sources before it is compressed and written in the Modify library deck. An INWIDTH directive takes precedence over any previously defined width. INWIDTH can be placed anywhere in the directives file.

Format:

*INWIDTH n

n

Number of columns on input line to be compressed. Modify allows a maximum of 100 columns. During initialization of Modify, width is preset to 72

DEFINE — DEFINE NAME FOR USE BY IFCALL, NIFCALL, IF

By defining a name and its associated value, a user establishes the conditions that must be met for a conditional call of a common deck. This allows external control of the calls embedded in source decks. If the name is not defined, an IFCALL for a common deck is ignored. If the name is defined, a NIFCALL for a common deck is ignored. A DEFINE directive must be processed in order for an IF conditional test to be true.

Format:

*DEFINE name, value

name Name used in compile file

IFCALL, NIFCALL, or IF

directive.

value Value assigned to symbol

name (maximum value may be 3777777B). If omitted, name is defined with value zero.

MOVE - MOVE DECKS

The MOVE directive enables the user to reorder decks while producing a new program library. The decks, dname, are moved from their positions on the old library and placed after dnamer on the new library.

Format:

*MOVE dname, dname, dname, dname,

UPDATE - UPDATE LIBRARY

Use of this directive causes Modify to continue sequencing rather than restart sequencing with

each deck using the same IDENT. UPDATE also causes the order in which decks are edited to be according to their sequence on the old program library.

Format:

*UPDATE

SPECIAL DIRECTIVE EXAMPLES

Figure 7-1 illustrates several special directives. Note that compile file directives can be ignored (depending on language processor) by changing the compile file prefix character.

```
batch, 45000
$RFL,45000.
/old,opl=mainpl
/modify,f,c=coml,n=mainpl,l=0
? */ change prefix character to #
? *prefix # <
                                                              Change Modify directive prefix character.
? #1dent mod6
? #deck deck4
? #1 4
             space
                                                              Change compile file prefix character so
? #prefixc # <
                                                              directives on program library will be inter-
  #move deckl, deck2, deck3
3
                                                              preted as comments.
 MODIFICATION COMPLETE.
/catalog, mainpl, r
           CATALOG OF MAINPL
                                        PILE
                                                 1
    REC
           NAME
                                   LENGTH
                                               CKSUM
                      TYPE
                                                          DATE
           DECK1
      1
                      OPL
                                        61
                           (64)
                                                 3171
                                                        76/01/22.
            MOD1
                       MOD4
      2
           DECK2
                      OPL
                           (64)
                                        60
                                                 5455
                                                        76/01/22.
            MOD1
                       MOD2
                                  MOD3
                                             MOD4
      3
           DECK3
                      OPL (64)
                                        37
                                                 2333
                                                        76/01/21.
            MOD1
                       MOD4
           DECK4
                      OPL
                                        53
                                                 3057
                                                        76/01/23.
                           (64)
            MOD4
                       MOD6
           DECK5
                      OPLC (64)
                                        27
                                                 6354
                                                        76/01/23.
                      OPLD
           OPL
                                        13
                                                 3675
                                                        76/01/23.
           * EOF *
                          SUM
                                       315
 CATALOG COMPLETE.
                                       Notice reordered decks.
```

Figure 7-1. Special Directive Examples (Sheet 1 of 2)

```
/copycr,coml
      MAIN PROGRAM, DECK DECK1.
                                                                                    MOD1
       PROGRAM MAIN (OUTPUT)
                                                                                                   2
                                                                                    DECK1
       COMMON JOT
PRINT*, "BEGIN MAIN PROGRAM."
                                                                                    MOD4
                                                                                                   1
                                                                                    DECK1
                                                                                                   3
       CALL SUB3
                                                                                    MOD4
                                                                                                   2
       IF (JOT.EQ.3) PRINT*, "TIME-SHARING JOB." IF (JOT.NE.3) PRINT*, "BATCH JOB."
                                                                                    MOD4
                                                                                                   3
                                                                                    MOD4
       CALL SUB1
                                                                                    DECK1
                                                                                                   4
       PRINT*, "END MAIN PROGRAM."
                                                                                    DECK1
                                                                                                   5
       STOP
                                                                                                   6
                                                                                    DECK1
                                                                                                   7
       END
                                                                                    DECK1
*WEOR
                                                                                    MOD4
***
       SUBROUTINE 1, DECK DECK2.
                                                                                    MOD1
       SUBROUTINE SUB1
                                                                                                   2
                                                                                    DECK2
       PRINT*, "ENTER SUBROUTINE 1."
                                                                                    DECK2
                                                                                                   3
       CALL SUBROUTINE SUB2
                                                                                    MOD1
                                                                                                   2
       IN DECK DECK2.
                                                                                    MOD1
                                                                                                   3
       CALL SUB2
                                                                                    DECK2
                                                                                                   4
       PRINT*, "EXIT SUBROUTINE 1."
                                                                                                   5
                                                                                    DECK2
       RETURN
                                                                                    DECK2
                                                                                                   6
       END
                                                                                                   7
                                                                                    DECK2
       END DECK2.
                                                                                    MOD1
                                                                                                   4
*WEOR
                                                                                    MOD4
                                                                                                   1
                                                       Listing of compile file.
***
       SUBROUTINE 2, DECK DECK3.
                                                                                    MOD1
                                                                                                   1
                                                       Compile file directives
       SUBROUTINE SUB2
                                                                                                   2
                                                                                    DECK3
                                                       have been ignored.
       PRINT*, "ENTER SUBROUTINE 2."
PRINT*, "EXIT SUBROUTINE 2."
                                                                                    DECK3
                                                                                                   3
                                                                                    DECK3
                                                                                                   4
       RETURN
                                                                                                   5
                                                                                    DECK3
       END
                                                                                    DECK3
                                                                                                   6
*WEOR
                                                                                    MOD4
                                                                                                   1
           IDENT SUB3
                                                                                    DECK4
                                                                                                   1
           ENTRY
                   SUB3
                                                                                    DECK4
                                                                                                   2
*COMMENT
           CALL DECK DECK5
                                                                                    DECK4
                                                                                                   3
***
           CALL COMMON DECK.
                                                                                    DECK4
           SPACE
                                                                                    MOD6
                                                                                                   1
*CALL
           DECK5
                                                                                    DECK4
                                                                                                   5
SUB3
           DATA
                                  ENTRY/EXIT
                                                                                    DECK4
                                                                                                   6
           ORIGIN JOT
                                                                                    DECK4
                                                                                                   7
           EQ
                   SUB3
                                  RETURN
                                                                                                   8
                                                                                    DECK4
           USE
                   //
                                                                                    DECK4
                                                                                                   9
 JOT
           BSS
                    1
                                                                                    DECK4
                                                                                                  10
           END
                                                                                    DECK4
                                                                                                  11
COPY COMPLETE.
/copvcr,coml
END OF INFORMATION ENCOUNTERED.
```

Figure 7-1. Special Directive Examples (Sheet 2 of 2)

The following control statement causes the Modify program to be loaded from the operating system library into central memory and to be executed. Parameters specify options and files.

MODIFY
$$(p_1, p_2, \ldots, p_n)$$

The optional parameters, $\textbf{p}_{i}\text{,}\,$ may be in any order within the parentheses. Generally, a parameter can be omitted or can be in one of the following forms.

option option=value

option=0

where option is one or two characters as defined in the following text. Unless Q or X is selected, parameters CB, CG, CL, or CS are meaningless. Value is a 1- to 7-character name of a file or is a character string.

Option

Significance

A - Compressed compile file

omitted

Compile file is not in com-

pressed format.

Α

Compile file is in compressed

format.

C - Compile file output

omitted or C

Compile output to be written

on file COMPILE.

C=filename

Write compile output on

named file.

C=0

No compile output.

CB - COMPASS binary; Q or X option only.

omitted or CB

COMPASS binary output written on the load-and-go

file (B=LGO).

CB=filename

COMPASS binary output written on the named file

(B=filename).

CB=0

No binary output (B=0).

CG - COMPASS get text option; Q or X option only. Takes precedence over CS.

CG

Load systems text from SYSTEXT (G=SYSTEXT).

CG=filename

Load systems text from named file (G=filename). SYSTEXT not defined (G=0).

CG=0 omitted

Load systems text from over-

lay named in CS option.

Option

Significance

CL - COMPASS list output including *comment lines. Q or X option only.

CL

List output on OUTPUT file

(L=OUTPUT).

CL=filename

List output on named file (L=

filename).

omitted or CL=0

Short list instead of full list is generated on OUTPUT file

(L=0).

CS - COMPASS systems text; Q or X option only.

omitted or CS

Systems text on SYSTEXT over-

lay (S=SYSTEXT)

CS=filename

Systems text on named file

(S=filename)

CS=0

No systems text (S=0)

CV - Character set conversion

omitted or

No conversion takes place.

CV=0

CV=63

Convert library created using 64-character set to 63-character

CV=64

Convert library created using 63-character set to 64-character

set.

NOTE

When the CV=63 or CV=64 conversion option is selected, Modify forces C=0 (no compile file generation).

Conversion is recommended if the character set of the old program library is not the same as the character set used when the program library is modified. Use CATALOG to determine the character set of the program library (refer to volume 1 of the NOS Reference Manual). Check with a systems analyst to determine the character set in use at the site.

D - Debug

omitted

A directive or fatal error aborts

the job.

D

A directive error does not abort the job; the D option does not

affect fatal error processing.

F - Full edit

omitted

Decks to be edited are determined by the U parameter or by EDIT

directives.

F

All decks on the library are to be edited and written on new program library, compile file, and source file if the respective

options are selected.

Option	Significance	Option	Significance
I - Directive input		NR - No rewind of c	ompile file
omitted or I I=filename	Directives on job INPUT file. Directives comprise next	omitted	Compile file is rewound at beginning and end of Modify run.
I=0	record on named file. No directive input.	NR	Compile file is not rewound at beginning and end of Modify run.
L - List output		P - Program librar	r input
omitted or L	List output is written on job		•
L=fileħame	OUTPUT file. This file is automatically printed. List output is written on the	omitted or P P=filename P=0	Program library on file OPL. Program library on named file. No program library input file.
	named file. It is the user's responsibility to assure that the file is saved at job end	Q - Execute named file or list outpu	program; no rewind of directives it file.
L=0	or is printed. Modify does not generate a list output file.	omitted or Q=0	Assembler or compiler is NOT automatically called at end of
LO - List options	•	Q=program	the Modify run. At the beginning of the Modify run, Modify sets LO=E and sets
omitted or LO	List options E, C, T, M, W,		the A parameter. At the end of
$LO=c_1,c_2,c_n$	D, and S are selected. Each character (c _i) selects an		the run, Modify calls the as- sembler or compiler specified
20 01, 02 n	option to a maximum of seven	_	by program.
	options.	Q	At the beginning of the Modify run, Modify sets LO=E and sets
	Option Significance		the A parameter. At the end of
	A List active lines in deck		the run, Modify calls the COM- PASS assembler. When this
	C List directives other		option is selected, the CB, CL, CS, and CG parameters are
	than INSERT, DE- LETE, RESTORE, MODNAME, I, or D		meaningful. Compiler input is assumed to be COMPILE. All
	D List deck status		other parameters are set by de-
	E List errors		fault. If CL is not specified with Q, lines beginning with an
	I List inactive lines in deck		asterisk in column 1 are not
	M List modifications performed		written to the compile file (com- pile file directives are processed,
	S Include statistics on		however).
	listing T List text input	S - Source output; il	llegal when A, Q, or X are selected.
	W List compile file directives	S	Source output written on file SOURCE.
N - Now program lib	noner autout	S=filename	Source output written on named
N - New program lib	•		file. It is the user's responsibility to assure that the file is
N	New program library to be written on file NPL.		saved at job end.
N=filename	New program library to be written on named file. It is	omitted or S=0	Modify does not generate a source output file.
	the user's responsibility to assure that the file is saved	U - Update edit	
omitted or	at job end. Modify does not generate a	omitted	Decks to be edited are determined by EDIT directives or by the F
N=0	new program library.	U	parameter. Only decks for which directives
		U	file contains DECK directives are edited and written on the
			compile file, new program li-
	NOTE		brary, and source file if the

NOTE

If a new program library is being generated, an EVICT is performed upon it (NPL or filename) before it is written on (refer to the NOS Reference Manual, volume 1, for a description of EVICT).

X - Execute named program; directives file and list output file rewound.

> Same as Q option, except Modify directives input (I parameter) and list output (L parameter) files are rewound before processing.

respective options are on. F, if specified, takes precedence.

Option	Significance	Option	Significance	
Z - Control states	ment input		separate input file for the di-	
omitted Z	The control statement does not contain the input directives. The Modify control statement contains the input directives		rectives when only a few directives are needed. The first character following the control statement terminator is the separator character.	
	following the terminator; the input file is not read. This eliminates the need to use a		Example: MODIFY(Z)/*EDIT, DECK1/*EDIT, DECK2	

Types of Modify files significant to Modify execution include:

- Source files
- Program library files
- Directives file
- Compile file

SOURCE DECKS AND FILES

A source file is a collection of information either prepared by the user or generated by Modify.

SOURCE DECKS PREPARED BY USER AS INPUT TO MODIFY

A user prepares a source deck for input to Modify by placing a deck name and optionally a COMMON statement in front of the source language deck (figure 3-1). At the same time, the user also inserts compile file directives, as required, into the source language deck to control compile file output from Modify. Each source deck is terminated by an end-of-record. A group of decks is terminated by an end-of-file or end-of-information. The deckname and COMMON statements are not placed on the program library.

Modify source decks should not be confused with a compiler or assembler program. A Modify source deck can contain any number of FORTRAN programs, subroutines or functions; COMPASS assembler IDENT statements; or set of data. Typically, each Modify deck contains one program for the assembler or compiler or one set of data.

SOURCE FILES GENERATED BY MODIFY

The source file generated as output by Modify contains a copy of all active lines within decks written on the compile file and new program library. The source file is optional output from Modify and is controlled through use of the S option on the Modify control statement. Once generated, the source file can be used as source input on a subsequent Modify run. The file is a coded file that contains 80-column images. Any sequencing information beyond the 80th column is truncated. When F is selected on the Modify control statement, the source file contains all lines needed to recreate the latest copy of the program library.

When U is selected, the source file contains only those decks named on DECK directives; that is, only the decks updated during the current Modify run.

When neither F nor U is selected, the source file contains only those decks explicitly requested on EDIT directives.

PROGRAM LIBRARY FILES

Program library files (figure 9-1) provide the primary form of input to Modify. When a program library file is input, it is an old program library and has a default name of OPL. When it is output, it is a new program library and has a default name of NPL.

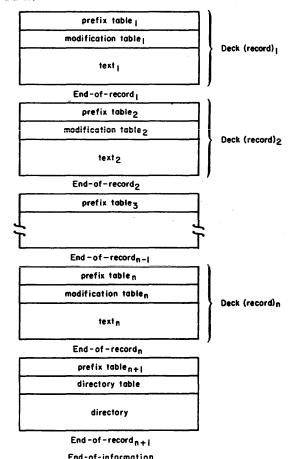
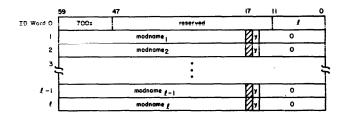


Figure 9-1. Library File Format

Before writing the new program library, an EVICT is performed on the file. Refer to the NOS Reference Manual, volume 1, for a description of the EVICT operation.

A program library consists of a record for each deck on the library. The last deck record is followed by a record containing the library directory. The contents of the new program library is determined by EDIT directives and the control statement options. Only edited decks are written on the new program library.

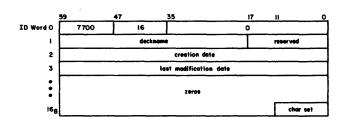
Modification Table Format:



DECK RECORDS

Each deck record consists of a prefix table, a modification table, and text.

Prefix Table Format:



Word	Bits	Field	Description
ID	59-48	Table type	Identifies table as modifi- cation table. The least significant digit indicates whether the deck is com- mon or not as follows:
			 Deck is not common Deck is common
	47-12	none	Reserved for future system use.
	11-00	l	Number of modification names in table.
$word_i$	59-18	modnamei	1- to 7-character modifi- cation set name. Each modification to a deck causes a new entry in

16 YANK flag Уi

- Modifier not yanked
- Modifier yanked

this table.

Word	Bits	Field	Description
ID	59-48	Table type	Identifies table as pre- fix table.
	47-36	wc	Word count; length of table is 168 words.
	35-00	none	Reserved for future system use.
1	59-18	deckname	Name of deck obtained for source deck identification line; 1 to 7 characters.

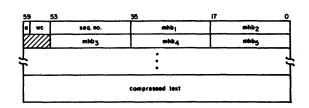
ID	59-48	Table type	Identifies table as pre- fix table.
	47-36	wc	Word count; length of table is 168 words.
	35-00	none	Reserved for future system use.
1	59-18	deckname	Name of deck obtained for source deck identification line; 1 to 7 characters.
	17-00	none	Reserved for future

	17-00	none	Reserved for future system use.
2	59-00	creation date	Date that deck was created.
			Format of date is: yy/mm/dd.
3	59-00	latest modifica- tion date	Date of most recent entry in modification table. Format of the date is the same as for creation date.
168	11-00	char set	Identifies character set used to create this deck.

		tion date		ormat of the le same as for date.
168	11-00	char set	_	character set reate this deck.
			80000	63-character set
			0064 ₈	64-character set

Text Format:

Text is an indefinite number of words that contain a modification history and the compressed image of each line in the deck. Text for each line is in the following format.



Bits	Field	Description
59	a	Activity bit:
		0 Line is inactive1 Line is active
58-54	wc	Number of words of com- pressed text.
53-36	seq. no.	Sequence number of line (octal) according to position in deck or modification set.

Bits

Field

Description

35 - 18and

 mhb_i subsequent 18-bit bytes

Modification history byte. Modify creates a byte for each modification set that changes the status of the line. Modification history bytes continue to a zero byte. Since this zero byte could be the first byte of a word and the compressed line image begins a new word, the modification history portion of the text could terminate with a zero word. The format of mhbi is:



a Activate bit

- 0 Modification set deactivated the line
- Modification set activated the line

mod. no.

Index to the entry in the modification table that contains the name of the modification set that changes the line status. A modification number of zero indicates the deck name.

compressed text

The compressed image of the line is display code. One or two spaces are each represented by 558; they are not compressed. Three or more embedded spaces are replaced in the image as follows:

3 spaces replaced by 0002 4 spaces replaced by 0003

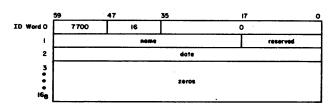
64 spaces replaced by 00778 65 spaces replaced by 0077558 66 spaces replaced by 007700018 67 spaces replaced by 00770002g, etc.

Trailing spaces are not considered as embedded and are not included in the line image. On a 64-character set program library or compressed compile file, a 00 character (colon) is represented as a 0001 byte. A 12-bit zero byte marks the end of the line.

DIRECTORY RECORD

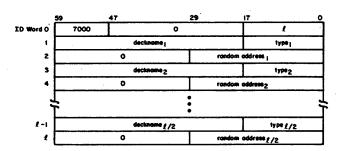
The library file directory contains a prefix table followed by a table containing a two-word entry for each deck in the library. Directory entries are in the same sequence as the decks on the library.

Prefix Table Format:



A Modify-generated directory has the name OPL. However, if the name name of the directory is changed (by LIBEDIT, for example), that name is retained on new program libraries then generated.

Directory Table Format:



Word	Bits	Field	Description
ID	59-48	Table type	Identifies table as program library directory.
	17-00	e	Directory length ex- cluding ID word.
1, 3, , _l -1	59 -18	deckname	Name of program library deck; 1 to 7 characters left-justified.
	17-00 type;		Type of record.
		-	6 Old program li- brary deck (OPL) 7 Old program li- brary common deck (OPLC)
			Old program li- brary directory (OPLD)

NOTE

Other record types are defined but are ignored by Modify (refer to the NOS Reference Manual, volume 1, for a complete description of record types).

random Address of deck rela-29-00 2,4, address; tive to beginning of file.

DIRECTIVES FILE

The directives file contains the Modify directives record. This record consists of initialization, file manipulation, and modification directives, and any source lines (including compile directives) to be inserted into the program library decks. An option on the Modify control statement designates the file from which Modify reads directives. Normally, the directives file is the job INPUT file. READ and READPL directives cause Modify to stop reading directives from the directives file named on the Modify statement and to begin reading from some other file containing directives or insertion lines.

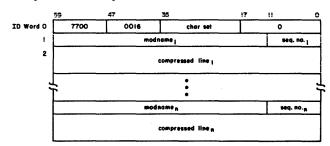
COMPILE FILE

The compile file is the primary form of output for Modify. It can be suppressed by the user as a Modify control statement option, when no compilation or assembly follows the modification.

If a compile file is specified on the Modify control statement, Modify writes the edited programs on it in a format acceptable as source input to an assembler, compiler, or other data processor. Through control statement parameters and directives, a user can specify whether the text on the file is to be compressed or expanded, sequenced or unsequenced. If the text is expanded, the user can also specify the width of each line of text preceding the sequence information.

Expanded compile file format for each line consists of x columns of the expanded line (where x is the width requested), followed by 14 columns of sequence information, if sequencing information is requested, and terminated by a zero byte. An end-of-record terminates the decks written on the compile file.

Compressed Compile File (A-Mode) Format:



char set

Character set of record. 00008 signifies 63-character set. 00648 signifies 64-char-

acter set.

seq. no. i

Sequence number of the line relative to the modification set identified by modname.

compressed line

A line in compressed form. Refer to the compressed text description for text formats

of deck records.

SCRATCH FILES

Modify uses scratch files in three situations.

Scratch File 1 (SCR1)

Used when common decks are modified and no new program

library is requested.

Scratch File 2 (SCR2)

Used when insertions overflow

memory.

Scratch File 3 (SCR3)

Used when a CREATE or

COPYPL directive is processed. This file is in program library

format.

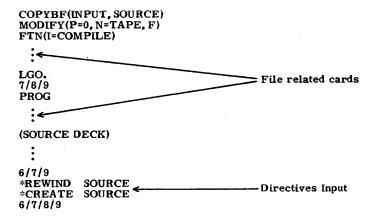
These files are returned by Modify at the end of the Modify run.

CREATE PROGRAM LIBRARY

EXAMPLE 1


This example illustrates how Modify can be used to construct a file in program library format from source decks. This example contains only one source deck (PROG) consisting of a FORTRAN program. The deck is terminated by an end-of-file card. The next record on INPUT contains the directives. It is the user's responsibility to save the newly created program library (TAPE) for use in future Modify runs.

Unless C=0 is specified, a compile file is generated. This example shows the compile file (COMPILE) being used as input to the compiler. The compiler places the compiled program on LGO; the LGO card calls for loading and execution of the compiled program.



EXAMPLE 2

This example illustrates creation of a library from source decks on a source file other than INPUT. After the library has been created, it can be modified, edited, and written on a compile file for use by an assembler or compiler.



MODIFY PROGRAM LIBRARY

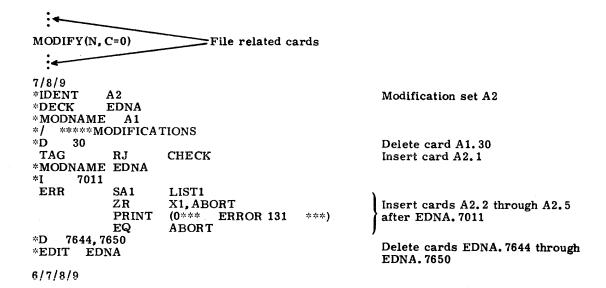
EXAMPLE 1

In this example, Modify uses all default parameters. The sequencing information shown for inserted cards is assigned during modification.

```
MODIFY.
                        File related cards
  -
7/8/9
*IDENT MOD10
*DECK BOTTLE
   *****MODIFICATIONS
*D
       10
*D
(CARD TO BE INSERTED IS ASSIGNED MOD10.1)
       20,22
                                                                     Modification
(CARDS TO BE INSERTED ARE ASSIGNED MOD10.2 THROUGH MOD10.4)
                                                                     set MOD10
       MOD9.30
(CARD TO BE INSERTED IS ASSIGNED MOD10.5)
*EDIT
       BOTTLE
6/7/8/9
```

EXAMPLE 2

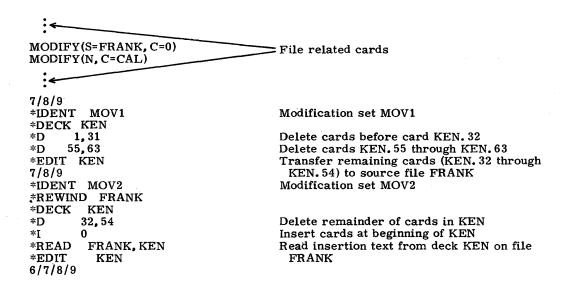
This job modifies deck EDNA for replacement on the program library. No compile file is produced.



MOVE TEXT


EXAMPLE 1

The job illustrated below calls Modify twice. On the first call, Modify deactivates all but cards 32 through 54 and writes the source for these cards on source file FRANK. On the second call, Modify deletes the remainder of the cards and reinserts the saved cards at the beginning of KEN.



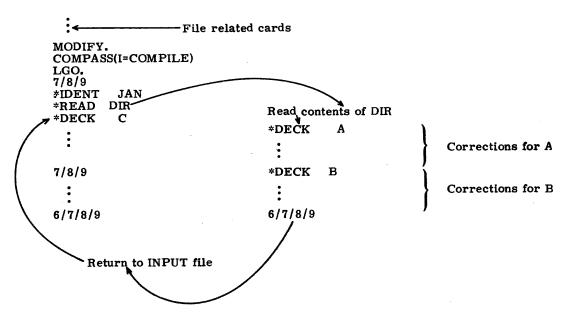
EXAMPLE 2

This job moves text cards from one deck to another. On the first call to Modify, cards 32 through 54 of deck KEN on file OPL are saved on source file FRANK. On the second call, the saved cards are inserted into deck WILL.




READ DIRECTIVES FROM AN ALTERNATE FILE

This job illustrates how the READ directive can be used to change the source of directives and correction text from the primary input file (in this case INPUT) to some other file.



YANK AND UNYANK MODIFICATION SETS

This example illustrates a job that logically removes all of the modification sets applied to program library LIB from the modification set named JULY and on. The change is not incorporated into the library; it is for the benefit of this run only.



To incorporate the preceding change on a new program library, add the N parameter to the Modify statement.

The effects of a YANK can be nullified in future runs and, consequently, the effects of the yanked modification sets can be restored through the UNYANK directive. Such a modification might appear as follows:

```
*IDENT RESTORE
*DECK MASTER
*UNYANK JULY,*
```

PURGE DECKS

Decks BAD, WORSE, and WORST are no longer needed. The following job removes them from the library. They could also be removed through a selective edit using EDIT directives. In either case, the removal is permanent.



CHANGE THE DIRECTIVES PREFIX CHARACTER

EXAMPLE 1

This example illustrates how to maintain directives input on a library. Because * is the prefix used on the library, a different prefix is required when modifying the library. In this case, / becomes the prefix character.

```
ATTACH(OPL)
GET(FIX)
MODIFY(P=FIX, C=Z, N=FIX2)
REWIND(Z)
COPYSBF(Z, OUTPUT)
REWIND(Z)
MODIFY(I=Z)
COMPASS(I, S, B=LT01)
7/8/9
*PREFIX
          58
/WIDTH
/IDENT
          F1
/DECK
          CORR
          873
*I
          1007
            LDC
                     7777B
            STM
                     STMA+1
/D
          880
/EDIT
          CORR
6/7/8/9
```

The contents of deck CORR on compile file Z are as follows:

```
CORR
                                                   1
*IDENT
          NIX
                                                   2
*DECK
          GRM1TD
                                         CORR
                                         CORR
                                                   3
*I
          MHD2.19
          997, 1000
                                         CORR
                                                 873
*D
                                         F1
*Ι
          1007
                                                   1
                                                            Inserted cards
            LDC
                       7777B
                                         F1
                                                   2
                                                   3
                                         F1
            STM
                       STMA+1
                                                                 Instruction CORR. 880
                                                  879
                                         CORR
            LJM
                       STM
                                         CORR
                                                 881
                                                                 has been deleted
*D
          980,984
```

After file Z is produced, the deck GRM1TD is modified by the contents of Z. The resulting compile file (COMPILE) contains COMPASS language PPU code and is assembled using COMPASS.

The job produces a new program library (FIX2) which replaces FIX so that the changes to deck CORR are saved.

The resulting COMPASS listing would appear as follows:

:		Correc on Fi (Correcti	Contents of COMPILE (Deck IDs)		
STD	SM			GRM1TD	1007
LOC	7777B	F1	2	NIX	11
STM	STMA+1	F1	3	NIX	12
:					

Since the comments go through the correction identification, the INWIDTH directive must be deleted if a new program library is generated. However, for maintenance, there is an advantage of seeing the correction identifiers with the deck identifiers.

EXAMPLE 2

This example illustrates changing the compile file prefix character so that when Modify produces the compile file, it recognizes only directives using the specified prefix. The directives prefix, in this case, is unaltered.

```
:
ATTACH(OPL)
MODIFY.
COMPASS(I, S, B)
7/8/9
*IDENT TEST1
*DECK TEST
*PREFIXC /
*EDIT TEST
6/7/8/9
```

Deck TEST contains the following:

```
:
LDM TCLT
STD CM
:
*CALL PPC
/CALL PPCA
```

Modify ignores the common deck call to PPC. COMPASS interprets it as a comment card. Modify acts on the common deck call to PPCA and replaces the /CALL directive with a copy of common deck PPCA.

USE OF THE Z PARAMETER

EXAMPLE 1

Suppose you want to create a compile file using an alternate OPL. The following deck illustrates this technique.

:
MODIFY(Z)/*OPLFILE,OPLZ/*EDIT,DECK1
:
6/7/8/9

EXAMPLE 2

Another use of \bar{Z} might be to request editing of specific decks:

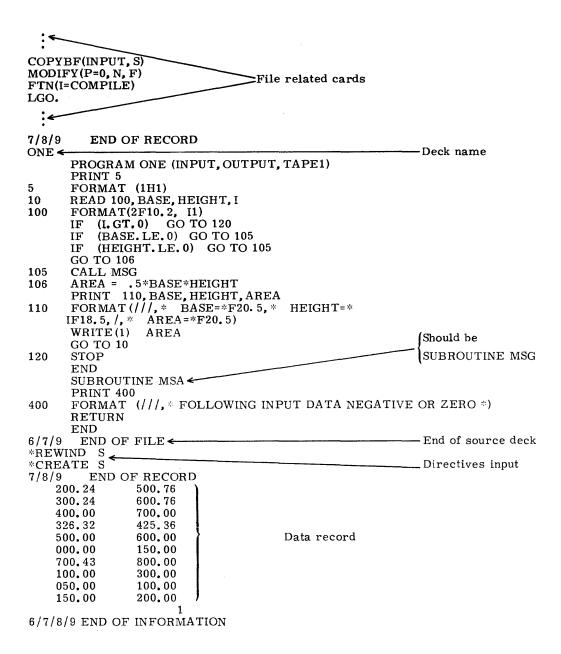
:
MODIFY(Z)/*EDIT, DECK1, DECK2
:
6/7/8/9

SAMPLE FORTRAN PROGRAM

This set of Modify examples illustrates how Modify can be used for maintaining a FORTRAN Extended program in program library format. The FORTRAN program calculates the area of a triangle from the base and height read from the words in the data record.

EXAMPLE 1

The following job places the FORTRAN program and subroutine as a single deck (ONE) on the new program library (NPL) and on the compile file (COMPILE). Following Modify execution, FORTRAN is called to compile the program. The LGO card calls for execution of the compiled program. This program does not execute because of an error in the SUBROUTINE statement. The name of the subroutine should be MSG, not MSA.



60450100 B

EXAMPLE 2

Examination of Modify output from the creation job reveals that the erroneous SUBROUTINE statement has card identifier ONE. 20. The following job corrects the error and generates a new program library.

```
MODIFY(N, F)
FTN(I=COMPILE)
LGO.
7/8/9
          END OF RECORD
*IDENT
          MOD1
*DECK
          ONE
*DELETE 20
                                   _____Identified as MOD1.1 on NPL
        SUBROUTINE MSG ←
7/8/9
    200.24
                  500.76
                  600.76
700.00
    300.24
    400.00
    326.32
                  425.36
    500.00
                  600.00
                                    Data record
    000.00
                  150.00
    700.43
100.00
                  800.00
300.00
    050.00
                  100.00
    150.00
                  200.00
6/7/8/9 END OF INFORMATION
```

EXAMPLE 3

This job uses the same input as the first job but divides the program into two decks: ONE and MSG. Deck MSG is a common deck. A CALL MSG directive is inserted into deck ONE to ensure that MSG is written on the compile file whenever deck ONE is edited.

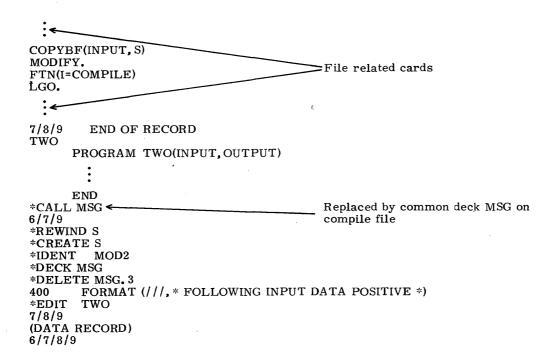
The second secon

```
COPYBF(INPUT, S)
MODIFY(P=0, N, F)
FTN(I=COMPILE)
LGO.
                        File related cards
7/8/9
          END OF RECORD
ONE
       PROGRAM ONE (INPUT, OUTPUT, TAPE1)
       PRINT 5
5
       FORMAT (1H1)
10
       READ 100, BASE, HEIGHT, I
       FORMAT(2F10.2, I1)
IF (I.GT.0) GO TO 120
IF (BASE.LE.0) GO TO 105
100
           (HEIGHT. LE. 0) GO TO 105
       IF
       GO TO 106
105
       CALL MSG
       AREA = .5*BASE*HEIGHT
PRINT 110, BASE, HEIGHT, AREA
FORMAT (///,* BASE=*F20.5, * HEIGHT=*
106
110
      IF18.5, /, * AREA=*F20.5)
WRITE (1) AREA
GO TO 10
       STOP
120
       END
*CALL
          MSG ←
                                                 Replaced by common deck MSG
7/8/9
          END OF RECORD
                                                 on compile file
MSG
COMMON
       SUBROUTINE MSG
       PRINT 400
400
       FORMAT (///, * FOLLOWING INPUT DATA NEGATIVE OR ZERO *)
       RETURN
       END
6/7/9 END OF FILE *REWIND S
*CREATE S
7/8/9
        END OF RECORD
                  500.76
600.76
    200.24
    300.24
    400.00
                  700.00
    326.32
                  425.36
    500.00
                  600.00
                                       Data record
    000.00
                  150.00
    700.43
                  800.00
    100.00
                  300.00
    050.00
                  100.00
    150.00
                  200.00
                         1
6/7/8/9 END OF INFORMATION
```

10-10

EXAMPLE 4

This example adds a deck to the library created in the previous example. With no new program library generated (N is omitted from Modify card), the addition is temporary.



CDC GRAPHIC	ASCII GRAPHIC SUBSET	DISPLAY CODE	HOLLERITH PUNCH (026)	EXTERNAL BCD CODE	ASCII PUNCH (029)	ASCII CODE	CDC GRAPHIC	ASCII GRAPHIC SUBSET	DISPLAY	HOLLERITH PUNCH (026)	EXTERNAL BCD CODE	ASCII PUNCH (029)	ASCII CODE
:t		00t	8-2	00	8-2	3A	6	6	41	6	06	- 6	36
A	Α	01	12-1	61	12-1	41	7	7	42	7	07	7	37
В	В	02	12-2	62	12-2	42	8	8	43	8	10	8	38
С	С	03	12-3	63	12-3	43	9	9	44	9	111	9	39
D	D	04	12-4	64	12-4	44	+	+	45	12	60	12-8-6	28
Ε	Ε	05	12-5	65	12-5	45	-	-	46	11	40	11	20
F	F	06	12-6	66	12-6	46	*	*	47	11-8-4	54	11-8-4	2A
G	G	07	12-7	67	12-7	47	/	/	50	0-1	21	0-1	2F
н	н	10	12-8	70	12-8	48	((51	0-8-4	34	12-8-5	28
1	1	11	12-9	71	12-9	49))	52	12-8-4	74	11-8-5	29
j	j	12	ii-i	41	11-1	4A	\$	\$	53	11-8-3	53	11-8-3	24
к	K	13	11-2	42	11-2	4B			54	8-3	13	8-6	30
L	L	14	11-3	43	11-3	4C	BLANK	BLANK	5.5	NO PUNCH	20	NO PUNCH	20
М	M	15	11-4	44	11-4	4D	,(COMMA)	,(COMMA)	56	0-8-3	33	0-8-3	2 C
N	N ·	16	11-5	45	11-5	4E	.(PERIOD)	.(PERIOD)	57	12-8-3	73	12-8-3	2E
0	0	17	11-6	46	11-6	4F		*	60	0-8-6	36	8-3	23
P	Ρ	20	11-7	47	11-7	50	C		61	8-7	17	12-8-2	58
Q	Q	21	11-8	50	11-8	51)]	62	0-8-2	32	11-8-2	50
R	R	22	11-9	51	11-9	52	%††	%	63	8-6	16	0-8-4	25
s	S	23	0-2	22	0-2	53	≠	"(QUOTE)	64	8-4	14	8-7	22
T	- T	24	0-3	23	0-3	54	-	(UNDERLINE)	65	0-8-5	35	0-8-5	5F
U	U	25	0-4	24	0-4	55	l v	1 1	66	11-0	52	12-8-7	21
v	v	26	0-5	25	0-5	56			1				Į.
w	₩.	27	0-6	26	0-6	57	۸	8.	67	0-8-7	37	12	26
x	x	30	0-7	27	0-7	58	t	'(APOSTROPHE)	70	11-8-5	55	8-5	27
Y	Y	31	0-8	30	0-8	59		?	71	11-8-6	56	0-8-7	3F
z	,z	32	0-9	31	0-9	5A	<	<	72	12-0	72	12-8-4	3C
0	'n	33	٥	12	0	30	! !		l	1	·	1	i
ī	li	34	1	01	1	31	>	>	73	11-8-7	57	0-8-6	3E
2	2	35	2	02	2	32	≤	(a	74	8-5	15	8-4	40
3	3	36	3	03	3	33	≥	\ \ \	75	12-8-5	75	0-8-2	5C
4	4	37	4	04	4	34		~(CIRCUMFLEX)	76	12-8-6	76	11-8-7	5E
5	5	40	5	05	5	35	(SEMICOLON)	; (SEMICOLON)	77	12-8-7	77	11-8-6	38

† TWELVE OR MORE ZERO BITS AT THE END OF A 60-BIT WORD ARE INTERPRETED AS END-OF-LINE MARK RATHER THAN TWO COLONS. END-OF-LINE MARK IS CONVERTED TO EXTERNAL BCD 1632.

60450100 A

tt in installations using the CDC 63-graphic set, display code oo has '40 associated graphic or hollerith code; display code 63 is the colon(8-2 punch). The selection of the 63- or 64-character set for tapes is an installation option.

Depending on list options selected on the Modify control statement, list output for Modify contains the following.

- Input directives
- Status of each deck

Modifiers are listed first, followed by a list of activated lines, deactivated lines, active lines, and inactive lines as they are encountered. To the left of each line are two flags, a status flag and an activity flag. The status flag can be I (inactive) or A (active). The activity flag can be D (deleted) or A (activated). Following these lines are the unprocessed modifications and errors, if any. The last line contains a count of active lines, inactive lines, and inserted lines.

Statistics

This includes lists of the following.

Decks on program library

Common decks on program library

Decks added by initialization directives

Decks on new program library

Decks written on compile file

A replaced deck is enclosed by parentheses. Completing the statistics is a line containing counts of the number of lines on the compile file and the amount of storage used during the Modify run.

• Errors

Modify prints the line in error, if any, above the diagnostic message. Error messages other than those identified as fatal can be overridden through selection of the Modify statement D (debug) option.

MESSAGE

CARD NOT REACHED.

COFY FILE EMPTY.

CCLUMN OUT OF RANGE.

CHEATION FILE EMPTY.

CV OPTION INVALID.

DIRECTIVE ERRCRS.

EFFOR IN ARGUMENTS.

ERROR IN DIRECTORY.

FILE NAME CONFLICT.

DUPLICATE MCDIFIER NAME.

ERROR IN MCDIFY ARGUMENTS.

FORMAT ERROR IN DIRECTIVE.

FIRST CARD IS AFTER SECOND CARD.

3.441.104.00		
Sequence number exceeds deck range.	Use correct sequence number.	MODIFY
Requested width exceeds maximum allowed (100).	Change width to 100 or less.	MODIFY
No information on program library being copied.	Verify that COPY file exists and is property positioned at BOI.	MODIFY
No source cecks on file being used for creation.	Verify that creation file contains proper source decks.	MODIFY
CV option other than 63 or 64.	Specify 63 or 64 for conversion option.	MODIFY, OPLEDIT
A format error has been detected during processing of directives. Fatal error.	Consult listing for description of error.	MODIFY, OPLEDIT
Modifier or IDENT has been used previously for the deck.	Choose unlque name for deck.	MODIFY
An invalid parameter has been encountered of the OPLEDIT control statement.	on Correct control statement and retry.	OPLEDIT
The program (lbrary contains an error. Fatal error.	Use COPY or COPYPL to create new orogram	MODIFY, OPLEDIT
Itleast parameter on Modify control statement. Fatal error.	Consult manual for correct control statement syntax.	MODIFY
The same file cannot be used for both applications without conflict. Fatal error.	Use different file name for one of the applications.	MJDIFY, OPLEDIT
Parameters are erroneous or lines are out of order.	Verify that correct line sequence is used.	MODIFY
A format error has beer detected in a directive.	Consult manual for correct format.	MODIFY, OPLEDIT

SIGNIFICANCE

ROUTINE

ACTION

MESSAGE	SIGNIFICANCE	ACTION	ROUTINE
ILLEGAL DIRECTIVE.	Directive is out of sequence. For example, the CREATE directive is after a modification directive for Modify.	Use correct sequence.	MODIFY, OPLEDIT
ILLEGAL NUMERIC FIELD.	Invalid parameter on Modify or OPLEDIT control statement.	Verify control statement parameters and retry.	MODIFY, OPLEDIT
INVALID ATTRIBUTE.	Attribute specified on If directive is other than EQ, NE, DEF, or UNDEF.	Use correct attribute.	MODIFY
-LC-ERROR, MUST BE ECTMMDSIA-	Illegal list option requested. Fatal error.	Specify either E. C. T. M. H. D. S. I. or A for list option.	MODIFY
MEMORY OVERFLOW.	Insufficient field length has been specified for OPLEDIT to execute.	Increase field length with RFL control statement and retry.	OPLEDIT
MIXED CHARACTER SET OPL.	CPLEDIT detected decks on the program library that are in different character sets (63 and 64, for example).	Use Modify to recreate erroneous decks under one character set and retry.	OPLEDIT
MOD(S) TO MOD BEFORE THIS IDENT CARD.	A modification directive or a different IDENT directive refer to the current modname.	Choose a different modification name for the IDENT directive.	MODIFY
MCCIFICATION EFFCRS.	Modify has detected errors during the modification phase; fatal if D option is not selected.	Consult listing and correct specified errors.	MODIFY
MCDIFICATION/DIRECTIVE ERRORS.	Fodification and/or directive errors are encountered when debug mode is selected.	Consult listing and correct specified errors.	MODIFY
NAMES SEPARATED BY *.* IN WRONG ORDER.	Requested decks not in correct sequence.	Determine correct sequence and retry.	MODIFY. OPLEDIT
NC *IF IN PROGRESS.	An ELSE or ENDIF directive was encountered without a previous IF directive.	Check for omitted IF directive or unnecessary ELSE OR ENDIF directive.	MODIFY
NC DIRECTIVES.	Directives file empty. Fatal error.	Verify that directives file exists and is correctly positioned at BOI.	MODIFY, OPLEDIT
OPERATION ILLEGAL FROM ALTERNATE INPUT.	file manipulation attempted from other than original directives file.	Move file manipulation directives to original directives file.	MODIFY

HESSAGE	SIGNIFICANCE	ACTION	ROUTINE
OPLEDIT COMPLETE.	Informative message indicating that OPLEDIT has completed processing.	None.	OPLEDIT
OPLEDIT ERRORS.	Errors were encountered during OPLEDIT execution.	Consult output listing for description of errors.	OPL EDIT
OVERLAPPING MCDIFICATION.	Line modified more than once.	Remove redundant line modifications.	MODIFY
PL ERROR IN DECK deckname.	An error was detected in the program library format during processing of deck named. Fatal error.	Replace or recreate erroneous deck.	MOSIFY, OPLEDIT
PRCGRAM LIBRARY EMPTY.	No information on fite specified as program library. Fatal error.	Verify that program library file is available for Modify to manipulate.	MODIFY. OPLEDIT
RECORD NOT FOUNC.	Modify was unable to locate requested record on file specified.	Verify that record exists on specified file.	MODIFY
RECURSIVE *IF.S ILLEGAL.	An IF directive was encountered while a previous IF range was still active (no ELSE or ENDIF encountered). Fatal error.	Check for missing ENDIF or ELSE directive or unnecessary IF directive.	MODIFY
REDUNDANT CONVERSION IGNORED.	An attempt was made to convert the program library file to a like character set (63 to 63 or 64 to 64). Conversion option set to zero.	Verify conversion mode desired.	MODIFY
RESERVED FILE NAME.	Operation attempted on a file name reserved by this utility.	Choose a nonreserved file name.	MODIFY. EDIT, OPLEDIT
S OPTION ILLEGAL WITH A. X. OR Q.	Source option not legal when A, X, or Q option is selected. Fatal error.	Remove S option from control statement and specify on separate modification.	MODIFY
TCC MANY OPL FILES.	More than 20 program library files declared.	Specify excess program libraries on subsequent Modify runs.	MODIFY

MESSAGE	SIGNIFICANCE	ACTION	ROUTINE
UNKNOWN DECK.	Unable to locate requested deck on program library.	Verify that deck name is correct.	MODIFF
UNKNOWN MODIFIER.	Modifier not in modification table for deck.	Determine correct modifier.	MODIFT
VALUE ERROR.	Value specified on 1f or DEFINE directive is greater than \$7777778. Fatal error.	Select value less than or equal to 37777778.	7710cm
x CR Q ILLEGAL WITHOUT COMPILE.	Selection of X or G option requires that a compile file name be selected.	Specify C option on Modify control statement (not C=0).	MODIFY
deckname - INVALID CS, 63 ASSUMED.	The lower byte of word 16% of the prefix table for the named deck on the program library does not contain 0000 or 0054.	If 64-character set is desired, the deck aust be recreated.	MODIFY, OPLEDIT
deckname - MIXED CHARACTER SET DETECTED.	upon editing the named deck on the program library, the character set was different from the character set of previously edited corks.	Recreate the deck under the desired character set.	MODIFT

OPLEDIT is an NOS utility used in conjunction with Modify-formatted old program libraries (OPLs). The OPLEDIT routine is used to completely remove specified modification decks and modification identifiers from an OPL. It can also be used to extract the contents of specified modification sets on an OPL file.

The following are the OPLEDIT directives.

*EDIT	Edit	deck

*PULLALL Generate modification set *PULLMOD Reconstruct modification set *PURGE Remove modification set

The format of OPLEDIT directives is essentially the same for Modify directives (refer to section 2). The main difference is that OPLEDIT does not allow the user to change the prefix character. Therefore, the asterisk (*) must be used.

EDIT — EDIT SPECIFIED DECKS

The EDIT directive requests OPLEDIT to edit a program library deck and transfer it to the new program library. The deck names specified normally are the decks that contain the modification identifiers.

Format:

*EDIT
$$p_1, p_2, \dots, p_n$$

 p_i

A deck name or range of decknames in one of the following forms:

deckname

deckname, deckname

The first form edits a deck on the library; the second form requests a range of decks starting with decknamea and ending with decknameb.

If the deck names are in the wrong sequence, OPLEDIT issues the error message:

NAMES SEPARATED BY *. * IN WRONG ORDER.

If OPLEDIT fails to find one of the decks, it issues the message:

UNKNOWN DECK - deckname.

PULLALL — GENERATE MODIFICATION

The PULLALL directive allows the user to generate a modification set that contains the net effect of all current modification sets or all modification sets added after and including a specific modification set.

Formats:

*PULLALL

*PULLALL modname

modname

First modset to be included; all modsets following modname are also included, provided modname appears in the edited deck.

For the first format, OPLEDIT builds a directive file suitable for submission to Modify using the *READ Modify directive. The file (specified by the M parameter on the OPLEDIT control statement) contains the net effect of all modifications currently applied to the program library. As such, all Modify IDENT directives are deleted and replaced by an IDENT ****** at the beginning of the file.

PULLMOD — RECONSTRUCT **MODIFICATION SET**

With the PULLMOD directive, the user can reconstruct one or more modification sets applied to edited decks. The structure of the original modset is maintained; that is, Modify IDENT directives are not changed or deleted as in the PULLALL directive.

Format:

*PULLMOD modname,, modname,,..., modname,

modname, Modification name to be generated onto file specified by M parameter on OPLEDIT control statement.

PURGE - REMOVE MODIFICATION SET

The PURGE directive enables the user to completely remove the effects of a previous modification set or group of modsets from decks written on the new program library. The modification identifiers are no longer maintained in the history bytes (refer to Text Format, section 9) of the new program library.

Formats:

*PURGE modname

*PURGE modname, *

modname Modification set to be removed.

* Indicates that the modset and all subsequent modsets are to be removed, provided modname appears on the edited decks.

Note that it is not possible to remove modsets implicitly; that is, *PULLMOD A.B is illegal. Also, *PULLMOD A,* does not pull modset A and all modsets that follow (as on the *PURGE directive). Rather, it pulls modset A and modset *.

Modification names requested are removed only from decks edited. Modsets generated by OPLEDIT are in a form suitable for use by Modify as follows:

*READ, file, *
*READ, file, ident

That is, each modset is a separate record, with ident being the first line. The *PULLALL modset, if used, is the first record on the file. The file (specified by the M parameter) is returned before, and rewound after use.

OPLEDIT CONTROL STATEMENT

The control statement format is:

 $OPLEDIT(p_1, p_2, ..., p_n)$

p; Any of the following in any order:

I Use directive input from file INPUT. If the I option is omitted, file INPUT is assumed.

I=lfn₁ Use directive input from file lfn₁.

I=0 Use no directive input.

P Use file OPL for the old program library. If the P option is omitted, file OPL is assumed.

P=lfn₂ Use file lfn₂ for the old program library.

P=0 Use no old program library.

N Write new program library on file NPL.

N=lfn₃ Write new program library on file lfn₃.

N=0 Write no new program library. If this option is omitted, N=0 is assumed.

L List output on file
OUTPUT. If the L option
is omitted, file OUTPUT
is assumed.

L=lfn₄ List output on file lfn₄.

L=0 List no output.

M=lfn₅ Write output from *PULLMOD and *PULLALL directives on file lfn₅. If M is omitted, M=MODSETS is assumed.

LO=x Set list options x; each bit in x, if set, turns on the corresponding option.

001 Errors
002 Directives
004 All other input statements
010 Modifications

010 Modifications made

020 Directives processed from the program library

040 Deck status

100 Directory lists

200 Inactive statements

400 Active statements

If this option is omitted, x=177 is assumed (that is, the first seven options listed).

F Modify all decks.

D Debug; ignore errors.

U Generate *EDIT directives for all decks.

U=0 Generate no *EDIT directives. If the U option is omitted, generate *EDIT directives for common decks.

 \mathbf{Z} The OPLEDIT control statement contains the input directives following the terminator; the input file is not read. This eliminates the need to use a separate input file for the directives when only a few directives are needed. The first character following the control statement terminator is the separator character. If Z is omitted, the control statement does not contain the input directives.

NOTE

Do not place another terminator after the directives.

OPLEDIT EXAMPLES

Figure C-1 illustrates the four OPLEDIT directives.

```
batch,45000
$RFL,45000.
/get,mainpl
/catalog,mainpl,r
           CATALOG OF MAINPL
                                         FILE
                                                    1
                                                 CKSUM
    REC
           NAME
                       TYPE
                                     LENGTH
                                                             DATE
                       OPL (64)
           DECK1
                                         61
                                                   3171
                                                           76/01/22.
                        MOD4
            MOD1
                       OPL (64)
MOD4
       2
           DECK3
                                         37
                                                   2333
                                                           76/01/21.
            MOD1
       3
           DECK 2
                       OPL (64)
                                         60
                                                   5455
                                                           76/01/22.
            HOD1
                        MOD2
                                    MOD3
                                               MOD4
           DECK4
                       OPL (64)
                                                   5063
                                         47
                                                           76/81/23.
            HOD4
           DECK5
                       OPLC (64)
                                         27
                                                   6354
                                                           76/01/23.
           OPL
                       OPLD
                                         13
                                                   3706
                                                           76/01/23.
       6
       7
           * EOF *
                            SUM =
                                        311
 CATALOG COMPLETE.
/opledit,p=mainpl,m=mods,lo=1,n=newpl
? *purge mod4,*
? *pullmod mod2,mod3
? *pullall mod1
? *edit deckl.deck4
 OPLEDIT COMPLETE.
/catalog,newpl,r
           CATALOG OF NEWPL
                                         FILE
                                                 1
CKSUM
    REC
                       TYPE
                                     LENGTH
                                                             DATE
           NAME
       1
           DECK1
                                                   7732
                                                           76/01/22.
                       OPL
                            (64)
                                         37
            MOD1
           DECK3
       2
                       OPL
                             (64)
                                         34
                                                   3117
                                                           76/01/21.
            MOD1
       3
           DECK 2
                       OPL
                                         55
                                                   5026
                                                           76/01/22.
                             (64)
                        MOD2
                                    MOD3
            MOD1
                       OPL (64)
           DECK4
                                          44
                                                   Ø216
                                                           76/01/23.
                       OPLD
       5
           OPL
                                         11
                                                   4076
       б
           * EOF *
                            SUM =
                                        225
 CATALOG COMPLETE.
/primary,mods
SPRIMARY,MODS.
```

Figure C-1. OPLEDIT Examples (Sheet 1 of 2)

```
/lnh,r
*IDENT
           *****
* DECK
           DECKI
*D,1
       MAIN PROGRAM, DECK DECK1.
*I,2
       COMMON JOT
*1,3
       CALL SUB3
       IF (JOT.EQ.3) PRINT*, "TIME-SHARING JOB."
IF (JOT.NE.3) PRINT*, "BATCH JOB."
*DECK
           DECK3
*I,0
*WEOR
*D,1
       SUBROUTINE 2, DECK DECK3.
*DECK
           DECK2
*I,0
                                                   PULLALL directive
*WEOR
*D,1
       SUBROUTINE 1, DECK DECK2.
*I,3
*
       CALL SUBROUTINE SUB2
       IN DECK DECK2.
*I,7
       END DECK2.
--EOR--
MOD2
           MOD2
*IDENT
*DECK
           DECK2
*D,MOD1.3
*RESTORE,7

    PULLMOD directive

--EOR--
MOD3
*IDENT
           MOD3
*DECK
           DECK2
*RESTORE, MOD1.3
--EOR--
```

Figure C-1. OPLEDIT Examples (Sheet 2 of 2)

INDEX

A option 8-1	CS option 8-1
Activate bit 9-3	
	CV option 8-1
Active line 9-2	CWEOR directive 6-3
Activity bit 9-2	
Alternate directives file 1-2; 5-1	
Alternate OPL file 3-2	D directive 4-2
ASCII-mode considerations 1-4	D option 8-1
	Deactivate line 4-2
	Dubug option 8-1
Dooleano e file E 1	
Backspace file 5-1	Deck
Batch job examples 10-1	common 1-1; 3-1; 6-1
BKSP directive 5-2	edit 4-3
	identification 4-2
	ignore 4-3
C option 8-1	move 7-2
Call common deck 6-1	purge 4-3
CALL directive 6-1	records 9-2
•	
Call related common decks 6-2	remove 4-3
CALLALL directive 6-2	replace 3-2
CB option 8-1	DECK directive 4-2
CG option 8-1	Deck name
Change prefix character 7-1; 10-5	
	duplicate 3-1
Character sets 9-4; A-1	identify 4-2
Character set conversion 8-1	location 3-1
CL option 8-1	purpose 3-1
COMMENT directive 6-2	Deck status B-1
Comment line 6-2; 7-1	Declare OPL files 3-2
Common deck	DEFINE directive 7-1
call 6-1	Define IF name 7-1
declaring 3-1	Define IF value 7-1
identification 9-2	Define IFCALL name 7-1
purpose 1-1	Define NIFCALL name 7-1
COMMON line 3-1	DELETE directive 4-2
COMPASS binary output 8-1	Delete lines 4-2
COMPASS COMMENT pseudo instruction 6-2	Directive
COMPASS get text option 8-1	format 2-1
COMPASS list option 8-1	input 8-2
COMPASS system text option 8-1	prefix character 2-1; 7-1
COMPILE file 8-1	
	separator 2-1
Compile file	Directives
compressed format 1-1	alternate file 5-1
compressed mode 8-1	compile file 6-1
contents 9-4	file 9-4
directives 6-1	file manipulation 5-1
end-of-file 6-3	initialization 3-1
end-of-record 6-3	Modify input 8-2
line width 3-3; 6-2	modification 4-1
no rewind 8-2	on program library 5-1
output 8-1	special 7-1
sequencing 3-3; 6-3	Directory
write phase 1-3	library 1-2; 9-3
	•
Compressed compile file 8-1	record 9-3
Compressed lines 1-1; 9-3, 4	table 9-3
Conditional call common deck 6-1	
Conditional range 6-2	
	Edit dools
Control statement 8-1	Edit deck
Control statement input 8-3	full edit 4-3
COPY directive 3-3	OPLEDIT C-1
Copy program library 3-2	selective edit 4-3
COPYPL directive 3-2	UPDATE edit 4-3
CREATE directive 3-2	EDIT directive 4-3
Create comment line 6-2	EDIT (OPLEDIT) directive C-1
Creation date 9-2	ELSE directive 6-2
Creation of program library 3-2; 10-1	End conditional range 6-2
Cication of program initiary 5-2, 10-1	The Conditional Lange 0-4
•	

60450100 B Index-1

End-of-file 6-3	Messages, error B-2
End-of-record 6-3	Modification date 9-2
End-of-record, conditional 6-3 ENDIF directive 6-2	Modification directives 4-1
Error messages B-2	Modification history byte 9-3 Modification name 4-1
EVICT of NPL 8-2	Modification table 9-2
Execute COMPASS 8-2	Modification set
Execute program 8-2	deactivate 4-3
Execution of Modify 1-3	generate C-1
	identifier 1-3; 4-1
	name 1-3; 4-1
F option 4-4; 8-1	reconstruct C-1
Features of Modify 1-3	remove C-1
File formats 9-1	Modify
File manipulation directives 5-1	batch examples 10-1
File positioning 5-2	batch processing example 1-4
File, return 5-2	comments 7-1
File, rewind 5-2	control statement 8-1
Files	error messages B-2
compile 8-1; 9-4	examples, general description 1-3, 4
COMPILE 8-1	execution 1-3
directives 1-1; 8-2 list output 8-2	file formats 9-1 general description 1-1
NPL 8-2	listing B-1
OPL 8-2; 9-1	organization 1-1, 2
program library 1-1; 8-2; 9-1	output files 1-2
reserved 5-1	time-sharing processing example 1-4
scratch 5-1; 9-4	Modify program library example 10-2
source 3-1; 8-2; 9-1	MODNAME directive 4-2
SOURCE 8-2	Move decks 7-2
used to initialize program library 1-1	MOVE directive 7-2
Format of directive 2-1	Move text 10-3
Full edit mode 4-4; 8-1	
	N option 8-2
Generate modification set C-1	Name
	deck 3-1; 4-2
Tri at annu barta 0 0	default 3-1; 4-2
History byte 9-3	define 7-1
History of modifications 9-3	modification 4-1 New program library file 8-2
	NIFCALL directive 6-1
I directive 4-2	No rewind of compile file 8-2
I option 8-2	No sequence flag 3-3; 6-3
IDENT directive 4-1	No sequence information 3-3; 6-3
Identify modification set 4-1, 2	NOSEQ directive 3-3; 6-3
IF, define value for 7-1	NPL file 8-2
IF directive 6-2	NR option 8-2
IFCALL directive 6-1	
Ignore deck modifications 4-3	Old program library file 8-2; 9-1
IGNORE directive 4-3	OPL file 8-2; 9-1
Inactive line 9-2	OPLEDIT control statement C-2
Initialization directives 3-1	OPLEDIT error messages B-2
Initialize program library phase 1-3	OPLEDIT utility C-1
Input directives file 1-1; 8-2	OPLFILE directive 3-2
Input on control statement 8-3	Organization 1-1, 2
Input text width 7-1 INSERT directive 4-2	OUTPUT file 8-2
Insert lines 4-2	
INWIDTH directive 7-1	Poption 8-2
in wild in directive 1. I	PREFIX directive 7-1
	Prefix character 2-1; 7-1; 10-5
Loption 8-2	Prefix table 9-2, 3
Line deactivation 4-2	PREFIXC directive 7-1
Line identification 2-1; 4-2	Preparing source file 3-1
Line insertion 4-2	Program library 1-1
Line reactivation 4-2	containing directives 5-1
Line width 3-3; 6-2	creation 3-2
List comment 7-1	file 8-2; 9-1
List options 8-2	PULLALL (OPLEDIT) directive C-1
List output file 8-2; B-1	PULLMOD (OPLEDIT) directive C-1
LO options 8-2	Purge decks 4-3; 10-5

Index-2

PURGE (OPLEDIT) directive C-1	Source file
PURDECK directive 4-3	compile file directives on 1-2
	generated by Modify 8-2; 9-1
	preparation 3-1; 9-1
Q option 8-2	Special directives 7-1
& obrigin 9-7	
	Standard character set A-1
	Statistics B-1
Random address 9-3	Status of deck B-1
Range, conditional 6-2	Systems text selection 8-1
Reactivate lines 4-2	•••
Read alternate directive file 5-1; 10-4	
READ directive 5-1	Terminate conditional names 6.9
=-	Terminate conditional range 6-2
READPL directive 5-1	Test for conditional range 6-2
Read directives from program library 5-1	Text format 9-2
Read modification directives phase 1-3	Time-sharing considerations 1-3, 4
Reconstruct modification set C-1	Type of record 9-3
Record type 9-3	
Remove deck 4-3	•
Remove modification set C-1	U option 4-4; 8-2
Reorder decks 7-2	UNY ANK directive 4-3
Replace decks 3-2	Unyank modification set 4-3; 10-4
Reposition file 5-2	UPDATE directive 7-2
Rescind YANK directive 4-3	Update edit mode 4-4; 8-2
Reserved file names 5-1	Update library 7-2-
RESTORE directive 4-2	•
RETURN directive 5-2	,
Return file 5-2	Value, define for IF 7-1
Reverse conditional range 6-2	value, define for it
REWIND directive 5-2	**************************************
Rewind file 5-2	WEOF directive 6-3
	WEOR directive 6-3
	WIDTH directive 3-3; 6-2
S option 8-2	Width of line 3-3; 6-2
Sample FORTRAN program 10-8	Write end-of-file 6-3
Scratch files 5-1; 9-4	Write end-of-record 6-3
Selective edit mode 4-4	Write end-of-record, conditionally 6-3
Separators for directives 2-1	Write output files phase 1-3
	write output lifes phase 1-3
SEQ directive 6-3	
Sequence file 6-3; 7-2	
Sequence number 9-4	X option 8-2
Sequencing	v
disable 3-3; 6-3	
enable 6-3	YANK directive 4-3
flag 3-3; 6-3	Yank modification set 4-3; 10-4
SEQ directive 6-3	I will distribute out I of Io I
update 7-2	7 0.0 10 F
SKIP directive 5-2	Z option 8-3; 10-7
Skip forward on file 5-2	
Skip records 5-2	
SKIPR directive 5-2	/ (insert comment) 7-1
SOURCE file 8-2	

60450100 B Index-3

COMMENT SHEET

MANUAL TITLE	CDC NOS Version 1 Modify Reference Manual			
PUBLICATION NO.	60450100	REVISION	С	
	NAME:			

CUT ALONG LINE

PRINTED IN U.S.A

AA3419 REV. 7/76

FOLD

FOLD

PERMIT NO. 8241

MINNEAPOLIS, MINN.

FIRST CLASS

BUSINESS REPLY MAIL

NO POSTAGE STAMP NECESSARY IF MAILED IN U.S.A.

POSTAGE WILL BE PAID BY
CONTROL DATA CORPORATION
Publications and Graphics Division
ARH219
4201 North Lexington Avenue
Saint Paul, Minnesota 55112

FOLD

FOLD

CUT ALONG LINE



MODIFY CONTROL STATEMENT PARAMETERS

$MODIFY(p_1, p_2, ..., p_n)$

- A Presence of A causes compressed compile file.
- C Compile file output; COMPILE if C or omitted. No compile file if C=0. Otherwise, output on file named (C=1fn).
- CB COMPASS binary output file; used with Q and X options only. Output on LGO if CB. No binary if CB=0. Otherwise, output on file named (CB=lfn).
- CG COMPASS get text option; used with Q and X options only. Systems text on SYSTEXT if CG. No systems text if CG=0. Defined by CS option if CG is omitted. Otherwise, systems text on file named (CG=lfn).
- CL COMPASS list output; used with Q and X options only. Short list if CL=0 or omitted. Output on file OUTPUT if CL. Otherwise, list output on file named (CL=1fn).
- CS COMPASS systems text; used with Q and X options only. Systems text on SYSTEXT overlay if omitted or CS. No systems text if CS=0; otherwise, systems text on file named (CS-lfn).
- CV Program library character set conversion. None if CV is omitted; 63 to 64 if CV=64; 64 to 63 if CV=63.
- D Debug option. Directive error or fatal error causes job abort if D is omitted. No job abort for directive errors if D is used.
- F Ull edit. If omitted, deck editing determined by U option or by EDIT directives. If F is specified, all decks are edited and written on compile file, new program library, and source file.
- I Directives input. If omitted, directives and corrections on INPUT. If I=0 there is no input file. Otherwise, on named file (I=1fn).
- L List output. Omitted or L, listings on OUTPUT. L=lfn, output to named file.
- LO List options. Omitted or LO, options E, C, T, M, W, D, and S are selected. Otherwise, LO=c₁, c₂...c_n to a maximum of seven options (AECDIMST or W).
- N New program library. Omitted or N=0. No new library. N, output on NPL. N=lfn, output to named file.
- NR No rewind on compile file. Omitted, compile file rewound before and after MODIFY run. RN, no rewinding.
- P Program library input. Omitted or P, library on OPL. P=lfn, library on named file. P=0, no program library input file.
- Q Execute assembler or compiler; no rewind of directives file or list output file. Omitted or Q=0, assembler or compiler not automatically called. Q, Modify sets A parameter and LO=E and calls COMPASS. This option enables CB, CG, CL, and CS options. If Q=lfn, Modify calls assembler on lfn.
- S Source output (illegal if A, Q, or X selected). Omitted or S=0, no source output. S, output on SOURCE. S=lfn, output on named file.
- U Update edit. Omitted, editing set by F or by EDIT directives. F takes precedence over U. If U, only decks changed (named on DECK directives) are edited and written on compile file, new program library, and source file.
- X Execute assembler or compiler; same as Q except directives file and list output file are rewound.
- Z Directives on Modify card. Omitted, directives are next record on INPUT or identified by one option. Z, directives follow parameters on Modify. A separator bar separates two directives.